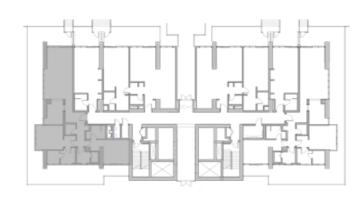


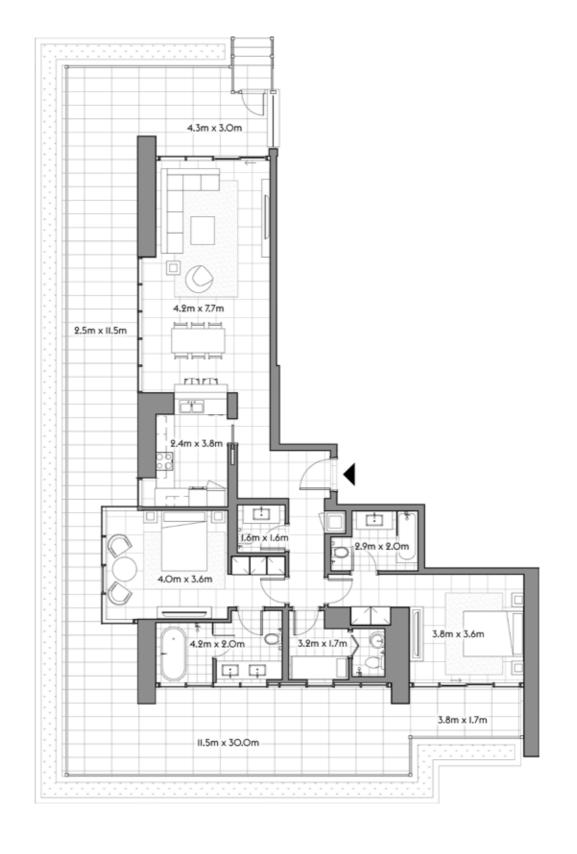
## FLOOR PLANS

101



TOTAL	226	2,430
TERRACE	99	1,063
RESIDENCE	127	1,367
	SQ.MT.	SQ.FT.





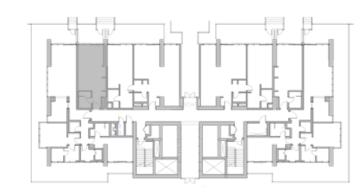


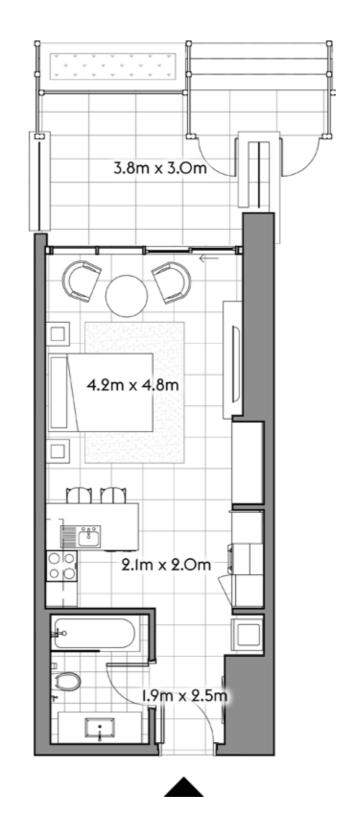
102

studio 1 1



	SQ.MT.	SQ.FT.
RESIDENCE	41.1	442.5
TERRACE	11.5	123.8
	59 G	566.9
TOTAL	52.6	566.3







103

1 2



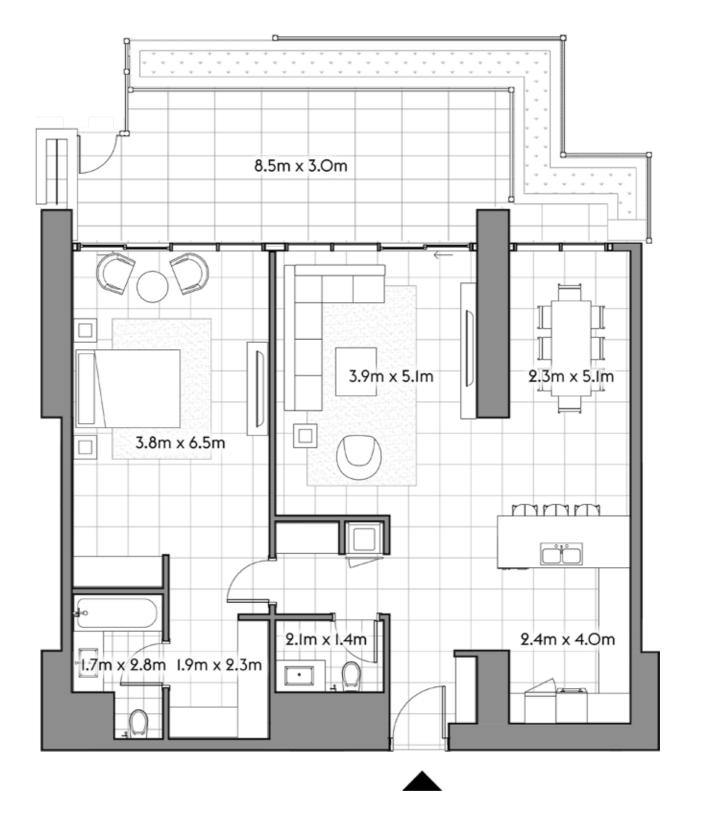
SQ.MT. SQ.FT.

RESIDENCE 103.5 1,113.8

TERRACE 24.8 266.4

TOTAL 128.2 1,380.3







104

1 2



SQ.MT. SQ.FT.

RESIDENCE 103.6 1,115.6

TERRACE 24.8 266.4

TOTAL 128.4 1,382.0





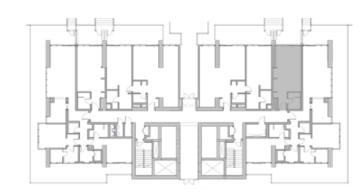


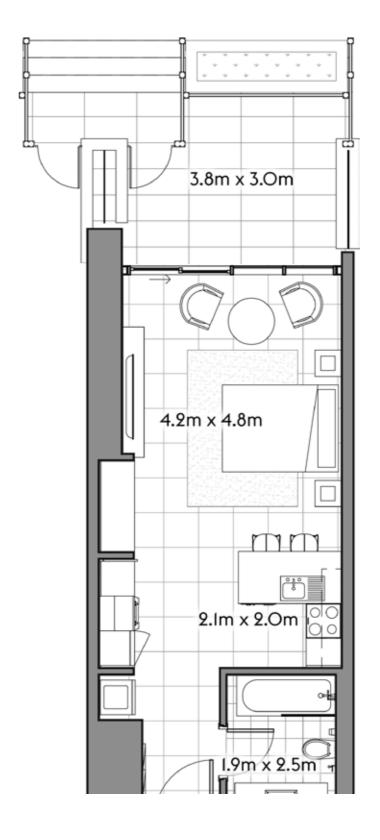
105

studio 1 1



	SQ.MT.	SQ.FT.
RESIDENCE	41.1	442.5
TERRACE	11.5	123.8
TOTAL	52.6	566.3







106

2 4

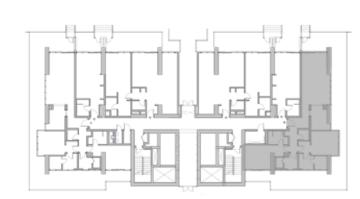


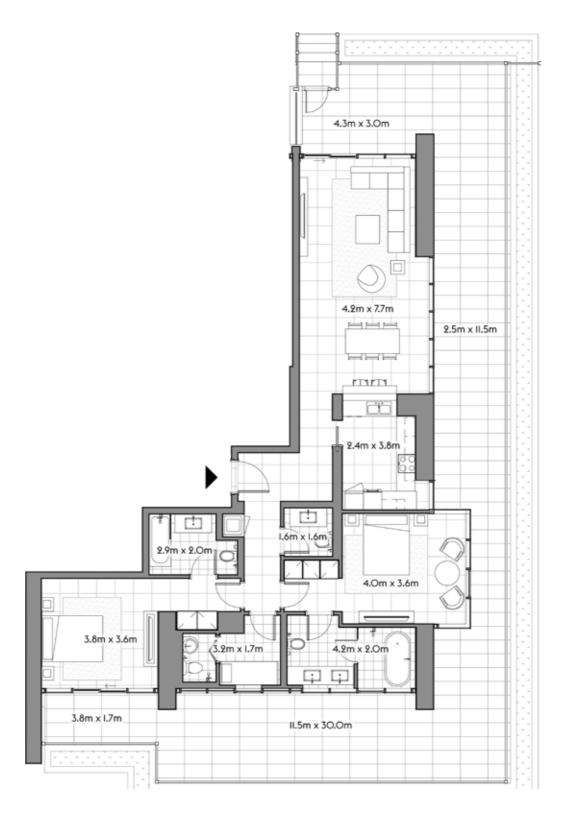
SQ.MT. SQ.FT.

RESIDENCE 127.2 1,369.2

TERRACE 99.1 1,066.7

TOTAL 226.3 2,435.9







201

2 4

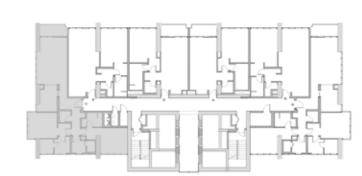


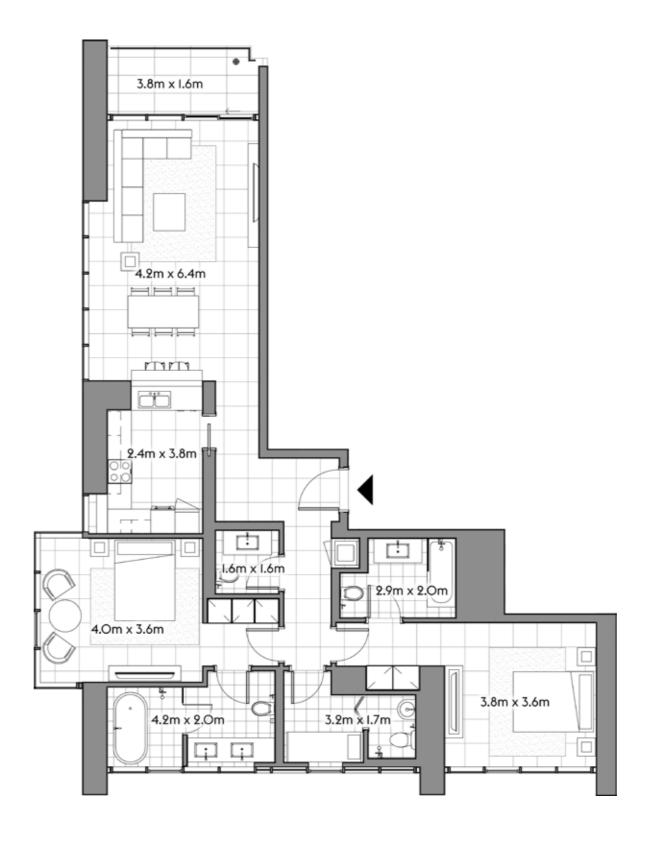
SQ.MT. SQ.FT.

RESIDENCE 121.7 1,310.3

TERRACE 7.0 74.9

TOTAL 128.7 1,385.2



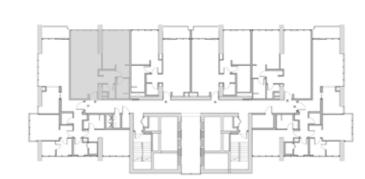


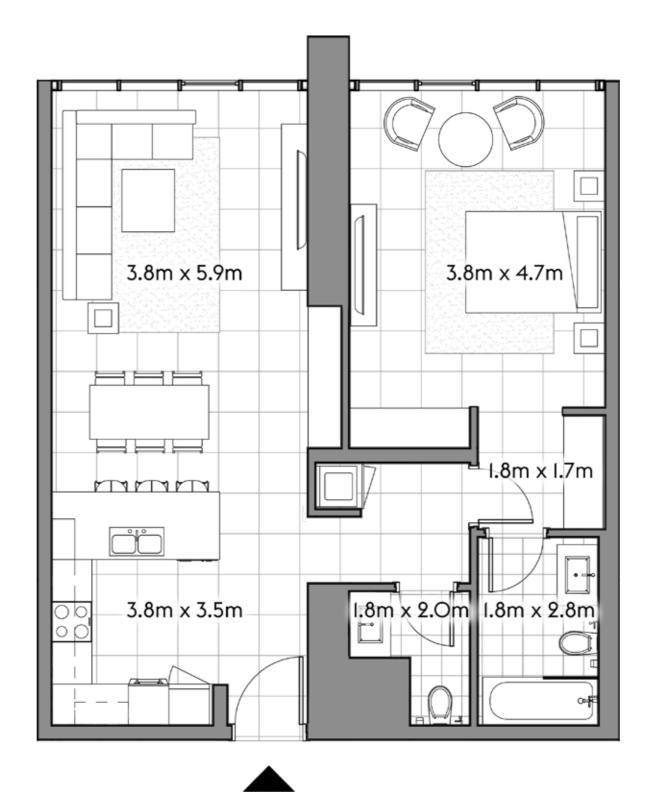


202



TOTAL	79.5	856.1
RESIDENCE TERRACE	79.5	856.1
	SQ.MT.	SQ.FT.







203

1 2



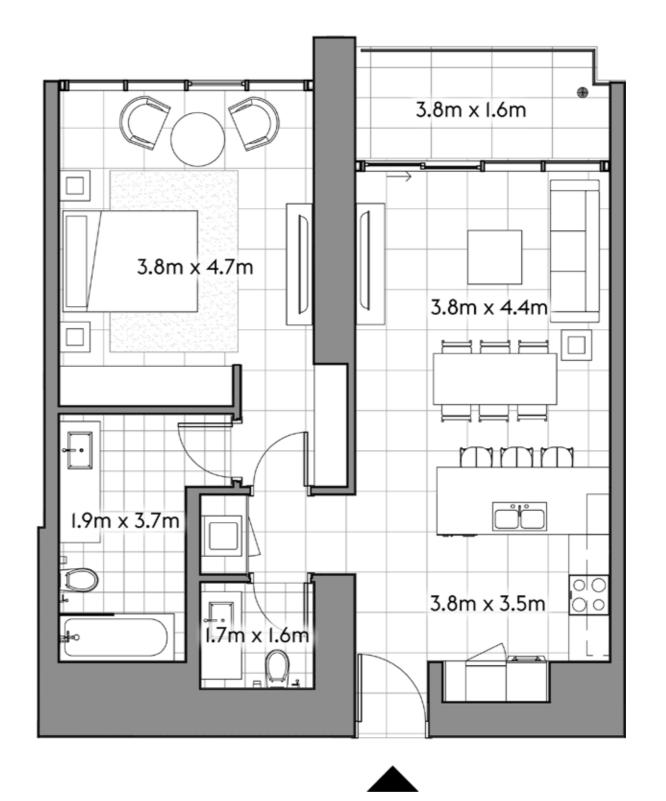
SQ.MT. SQ.FT.

RESIDENCE 71.9 774.2

TERRACE 6.9 74.4

TOTAL 78.8 848.6







204

1 2

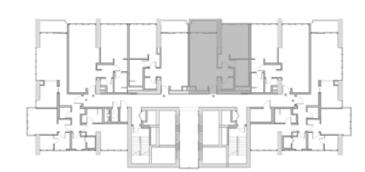


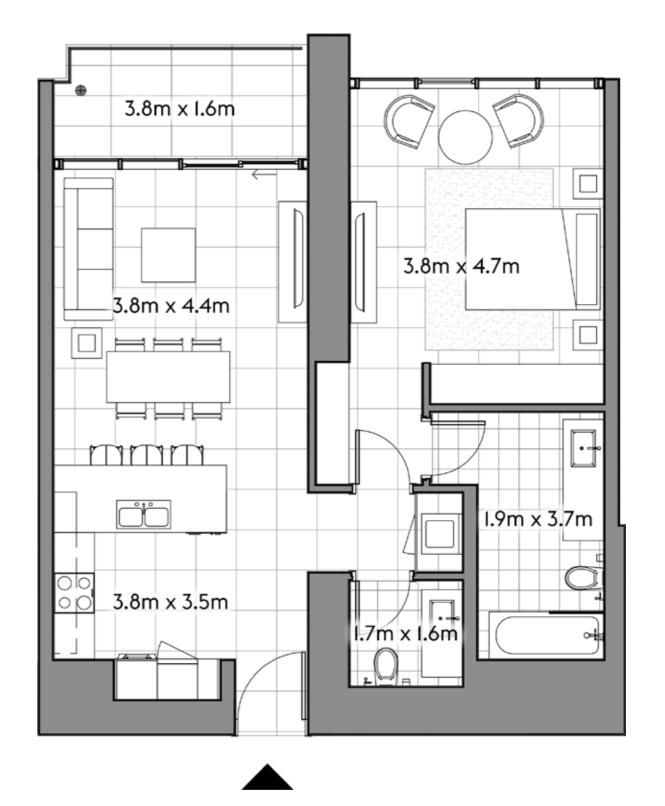
SQ.MT. SQ.FT.

RESIDENCE 71.9 774.2

TERRACE 6.9 74.4

TOTAL 78.8 848.6



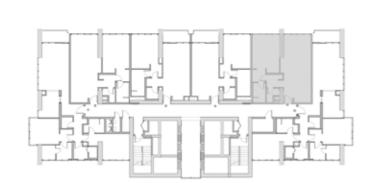


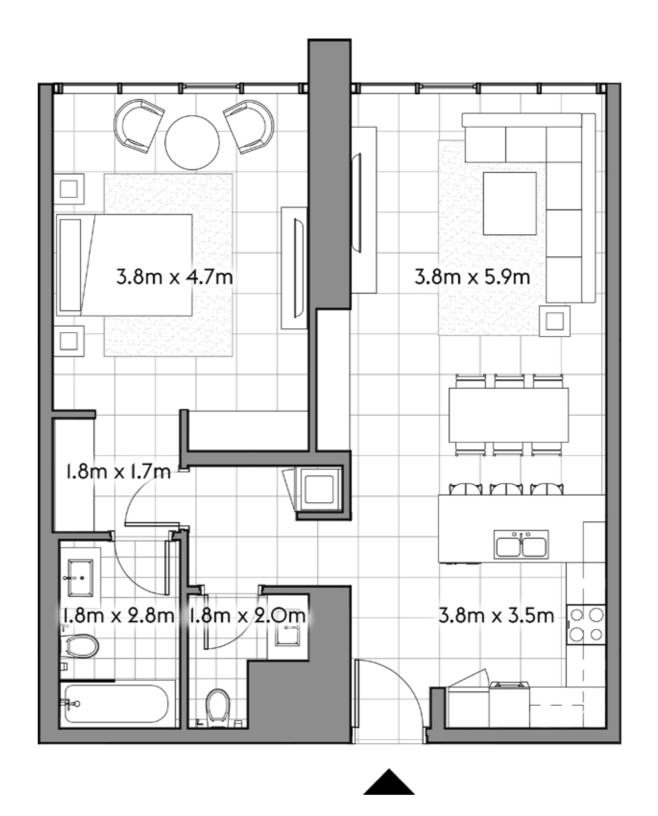


205

1 2





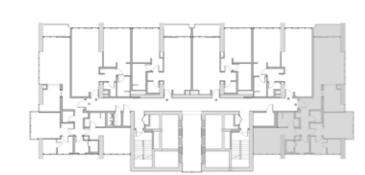


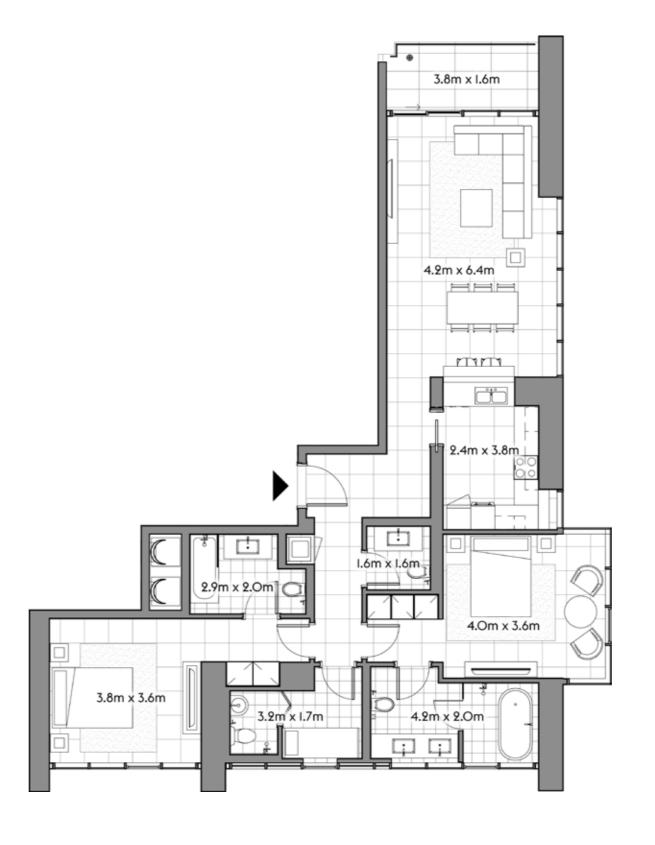


206



TOTAL	129.1	1,389.7
TERRACE	7.0	74.9
RESIDENCE	122.2	1,314.8
	SQ.MT.	SQ.FT.



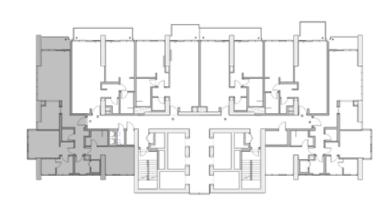





301



	SQ.MT.	SQ.FT.
RESIDENCE	121.7	1,310.4
TERRACE	7.0	74.8
TOTAL	128.7	1,385.2







302

 $1 \quad 2 \quad 1$ 

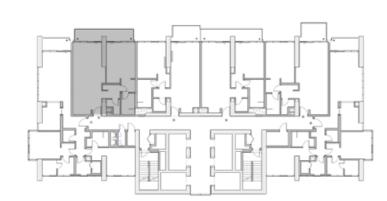


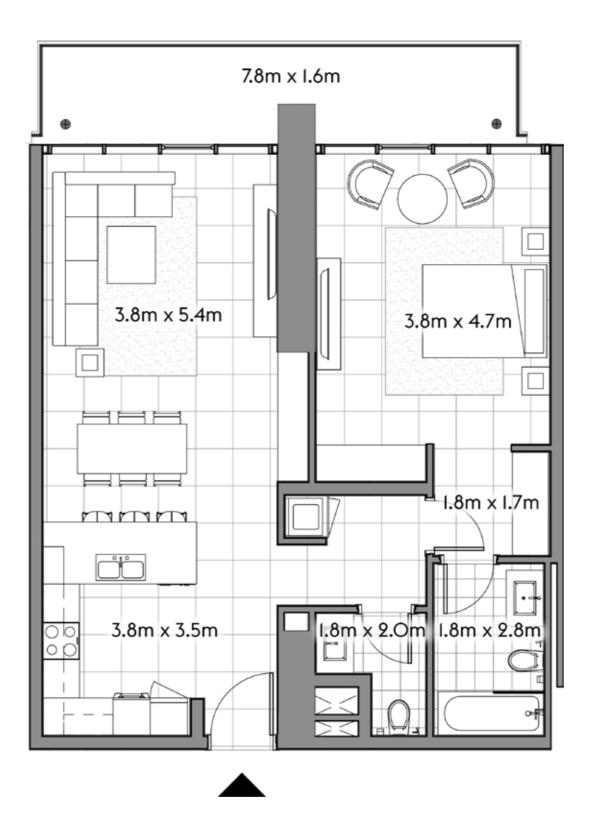
SQ.MT. SQ.FT.

RESIDENCE 79.4 854.1

TERRACE 12.7 136.6

TOTAL 92.0 990.7







303

1 2

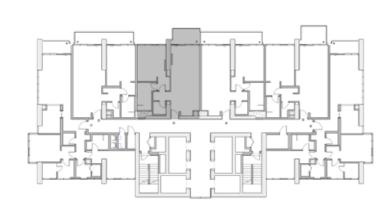


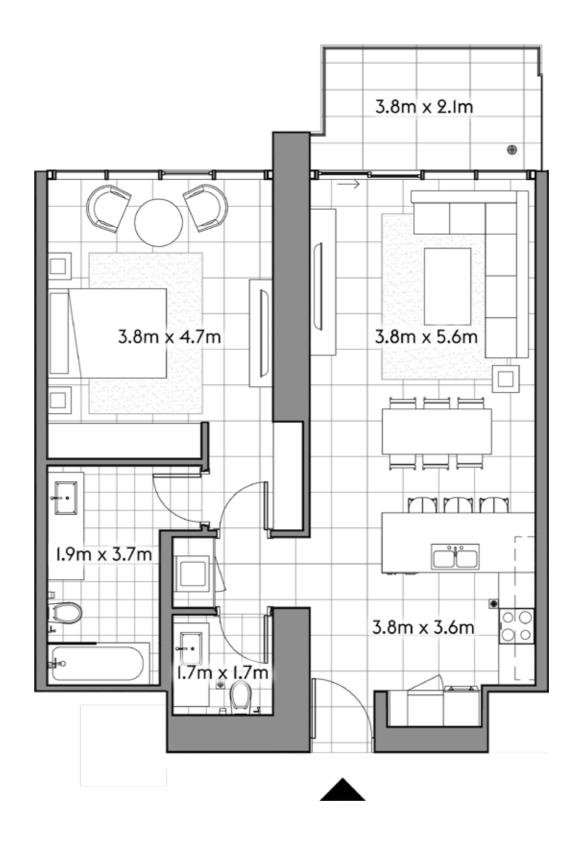
SQ.MT. SQ.FT.

RESIDENCE 77.2 831.0

TERRACE 7.9 85.4

TOTAL 85.1 916.3







304

1 2

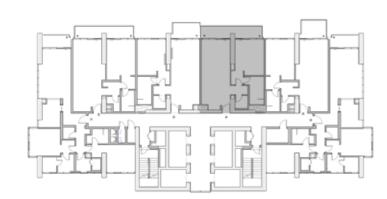


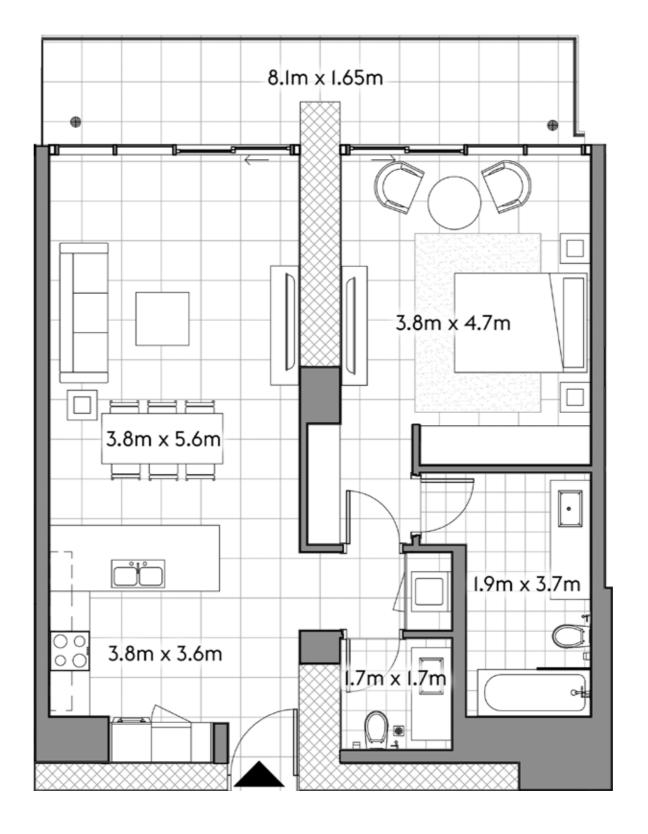
SQ.MT. SQ.FT.

RESIDENCE 77.1 830.0

TERRACE 13.2 142.5

TOTAL 90.4 972.5







305

1 2

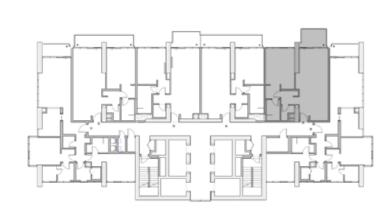


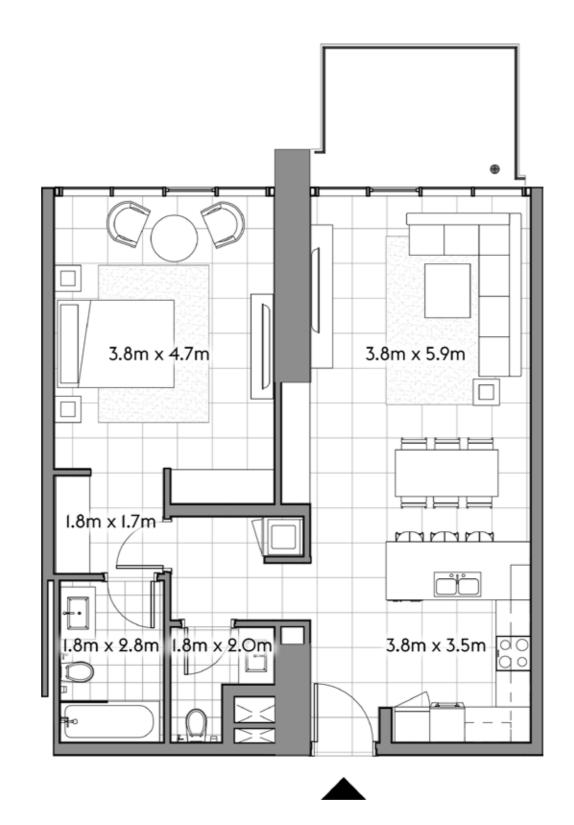
SQ.MT. SQ.FT.

RESIDENCE 79.5 855.2

TERRACE 8.4 90.7

TOTAL 87.9 945.9







306

2 4

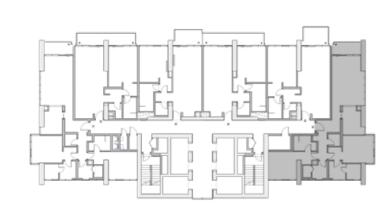


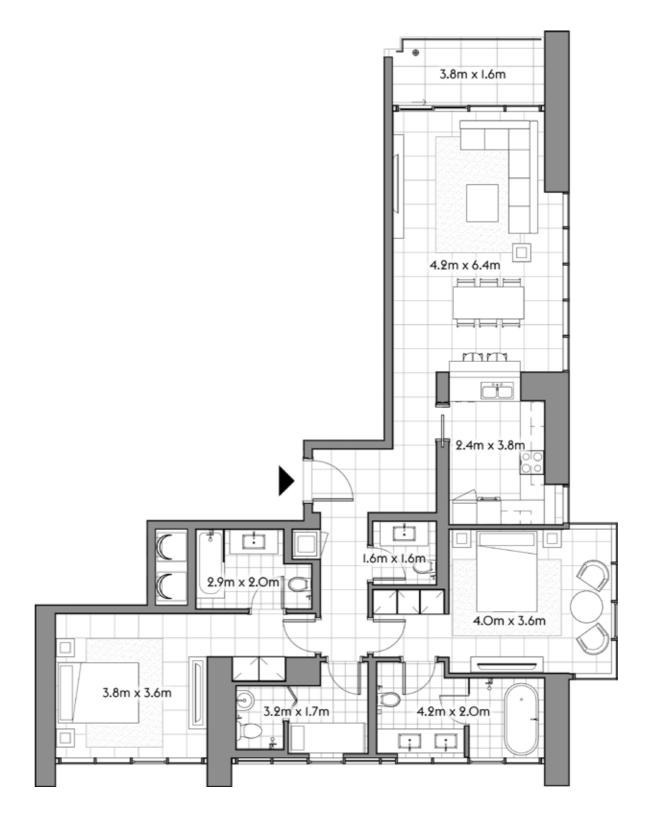
SQ.MT. SQ.FT.

RESIDENCE 122.2 1,314.9

TERRACE 7.0 74.8

TOTAL 129.1 1,389.7







601

2 4

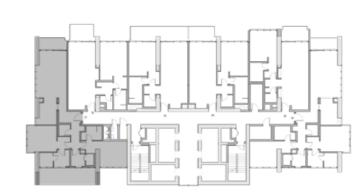



SQ.MT. SQ.FT.

RESIDENCE 121.8 1,310.5

TERRACE 7.0 74.9

TOTAL 128.7 1,385.4







602

1 2

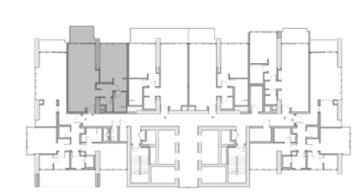


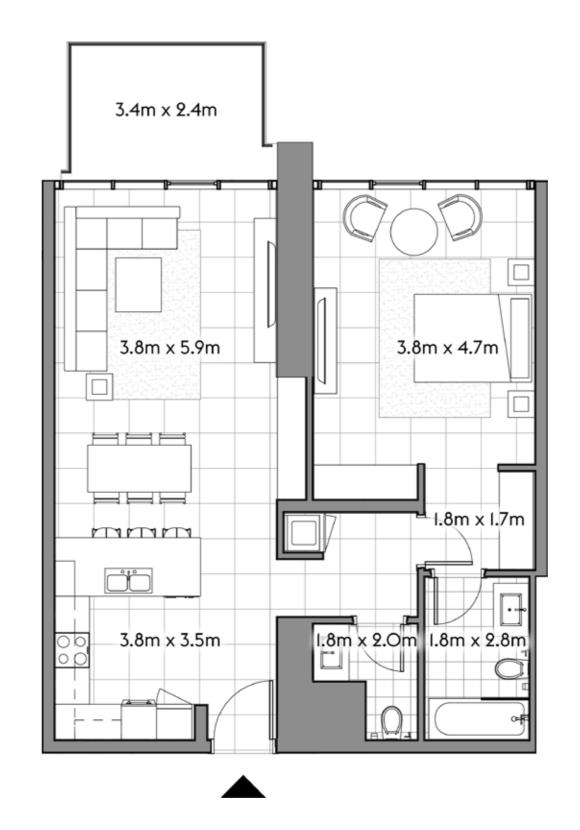
SQ.MT. SQ.FT.

RESIDENCE 79.4 854.9

TERRACE 8.3 89.4

TOTAL 87.7 944.3







802

1 2

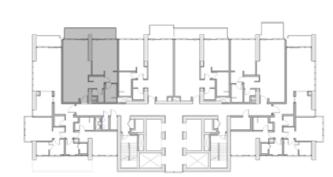


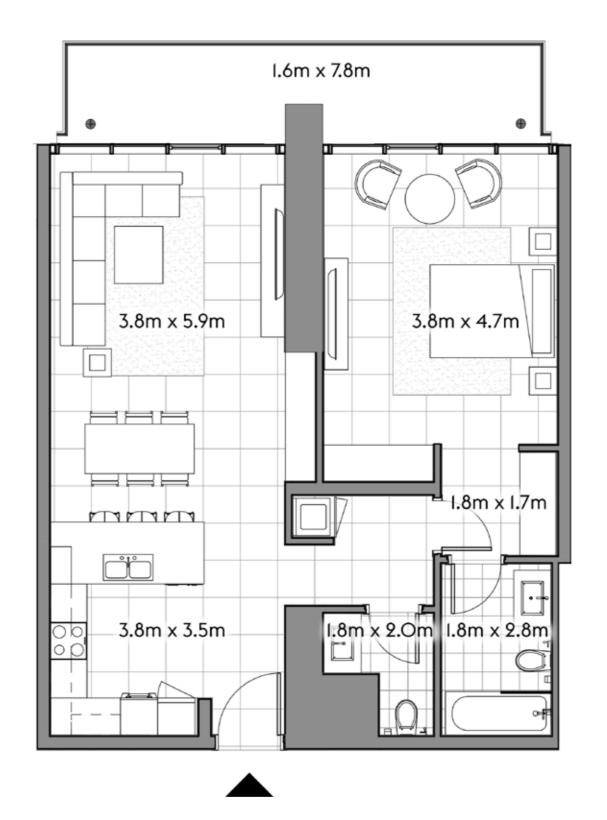
SQ.MT. SQ.FT.

RESIDENCE 79.4 854.1

TERRACE 12.8 138.2

TOTAL 92.2 992.3







803

1 2

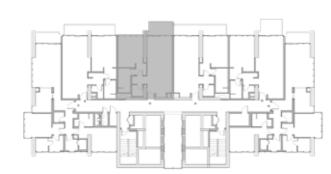


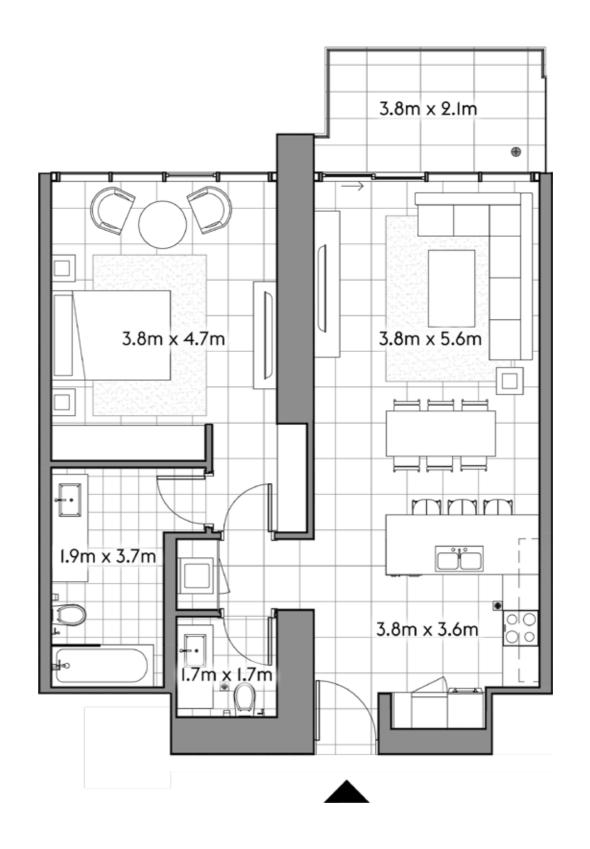
SQ.MT. SQ.FT.

RESIDENCE 77.2 831.0

TERRACE 7.9 85.5

TOTAL 85.1 916.4







804

1 2

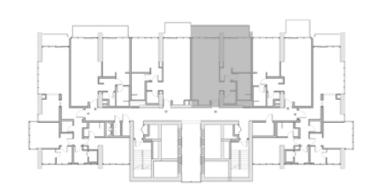


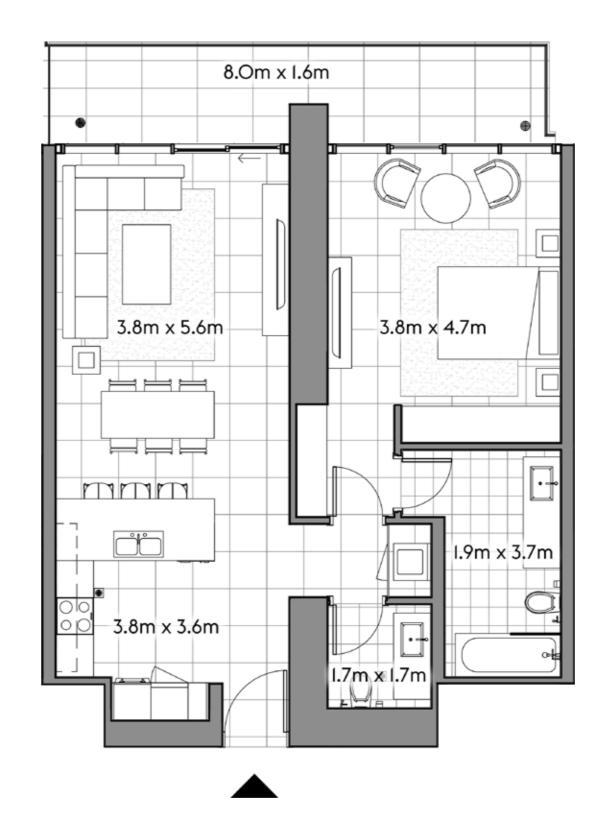
SQ.MT. SQ.FT.

RESIDENCE 77.1 830.0

TERRACE 13.2 142.5

TOTAL 90.4 972.5



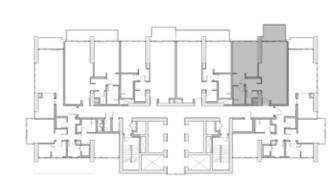


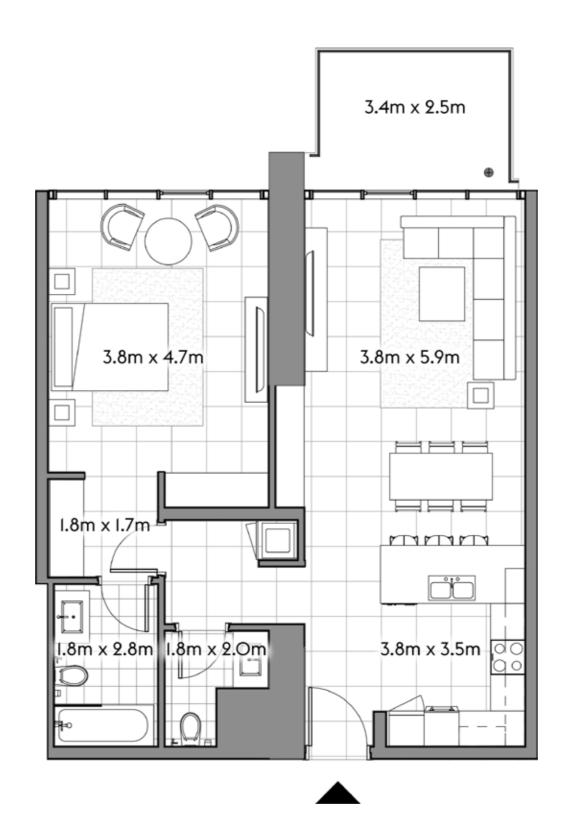


805



	SQ.MT.	SQ.FT.
RESIDENCE	79.4	855.1
TERRACE	8.5	91.1
TOTAL	87.9	946.1



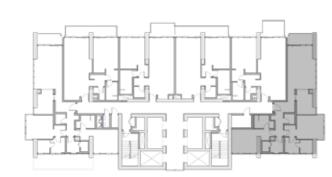


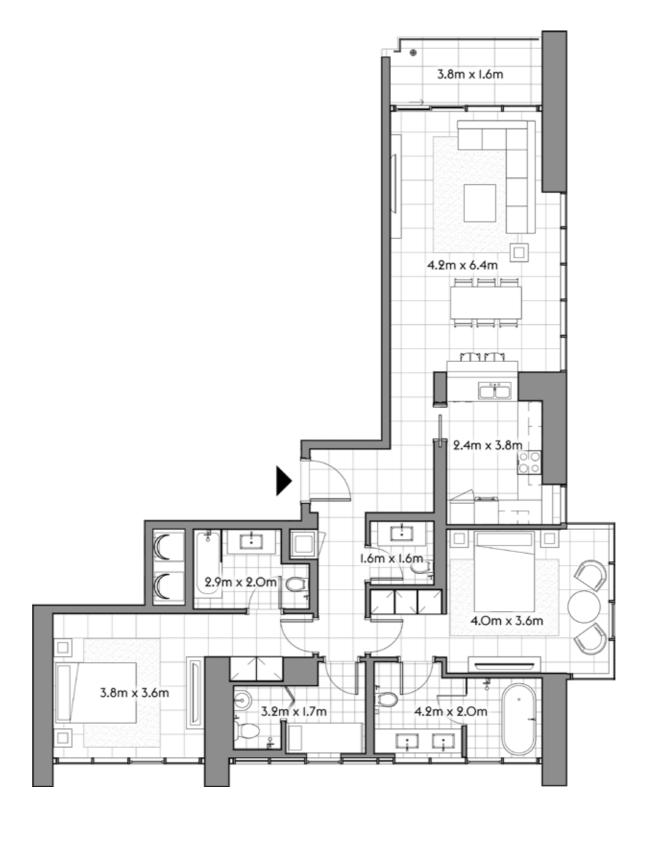


806



	SQ.MT.	SQ.FT.
RESIDENCE	122.2	1,315.0
TERRACE	7.0	75.1
TOTAL	129.2	1,390.2







1401

2 4

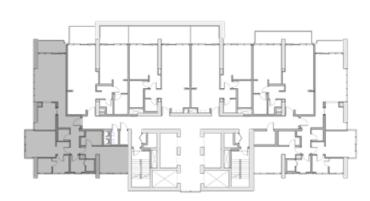


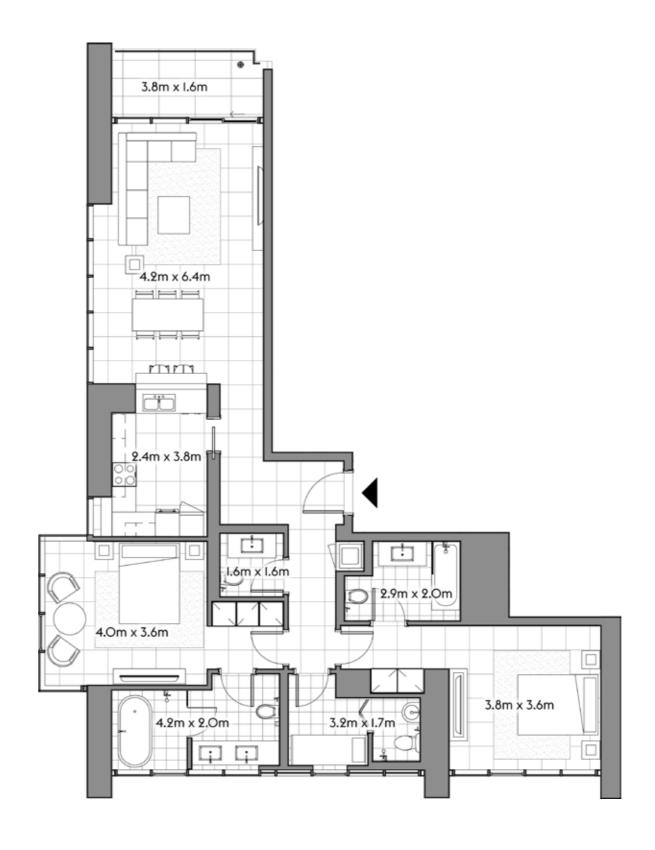
SQ.MT. SQ.FT.

RESIDENCE 121.9 1,312.1

TERRACE 7.0 75.6

TOTAL 128.9 1,387.7







1402

1 2

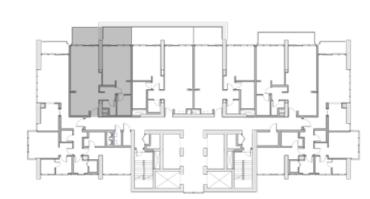


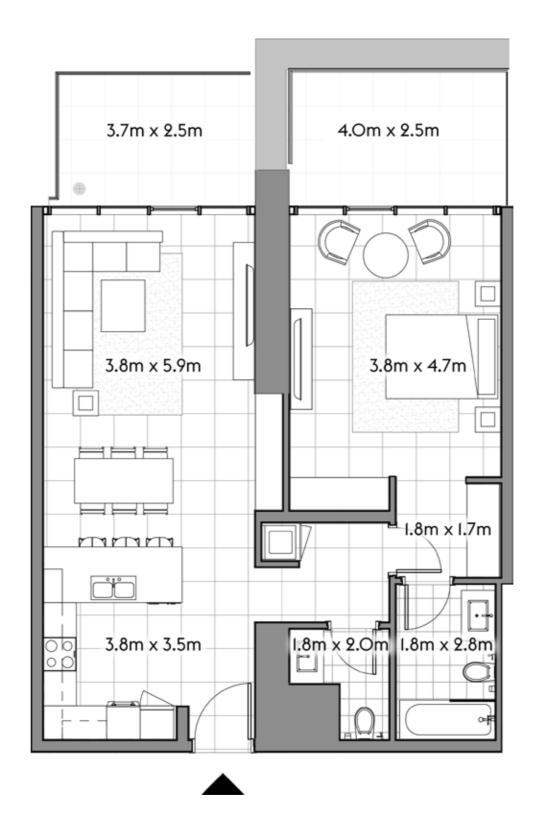
SQ.MT. SQ.FT.

RESIDENCE 79.6 856.6

TERRACE 19.8 213.6

TOTAL 99.4 1,070.1







1403

1 2

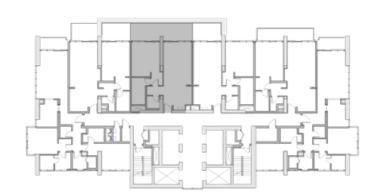


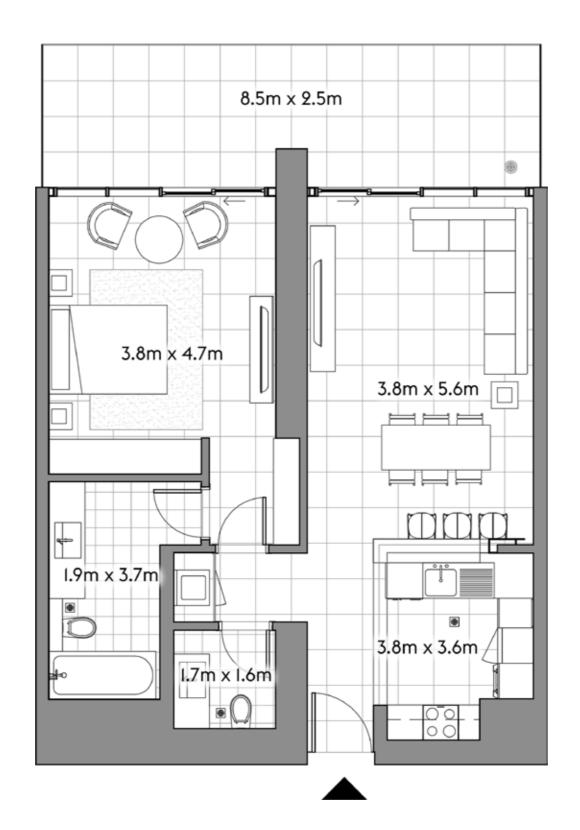
SQ.MT. SQ.FT.

RESIDENCE 77.1 829.4

TERRACE 20.9 225.0

TOTAL 98.0 1,054.3







1901

2 4

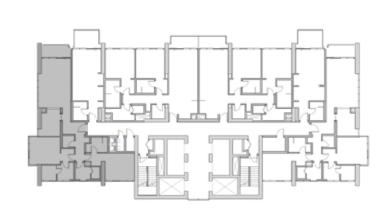


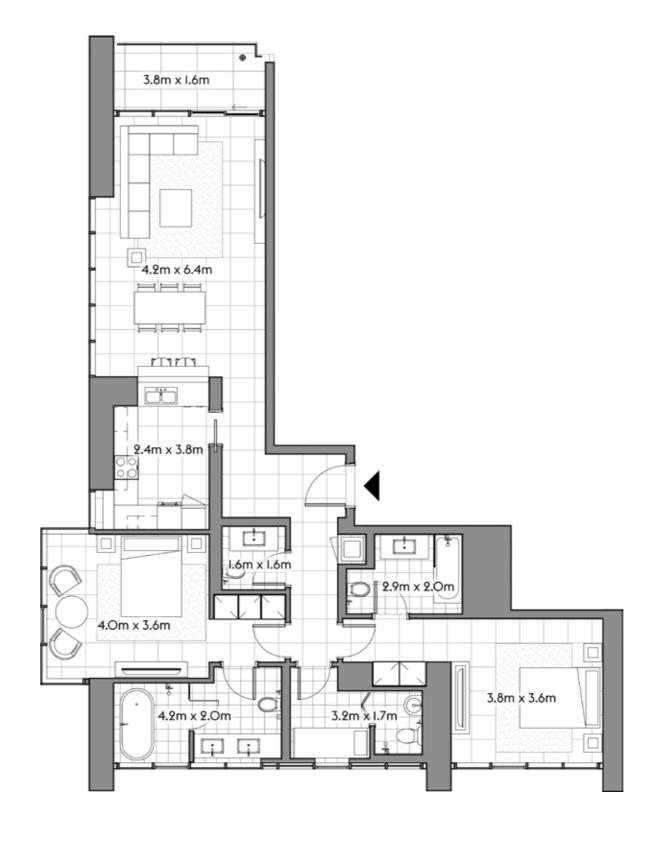
SQ.MT. SQ.FT.

RESIDENCE 122.1 1,314.3

TERRACE 7.0 75.2

TOTAL 129.1 1,389.5







1906

2 4

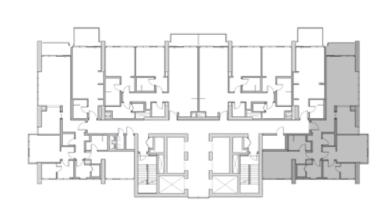


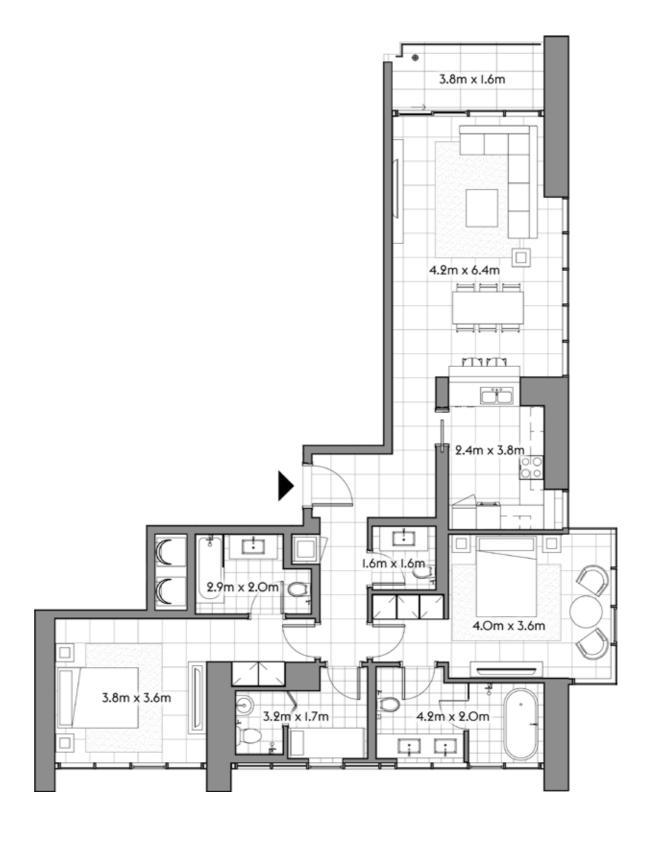
SQ.MT. SQ.FT.

RESIDENCE 122.5 1,318.8

TERRACE 7.0 75.2

TOTAL 129.5 1,394.0



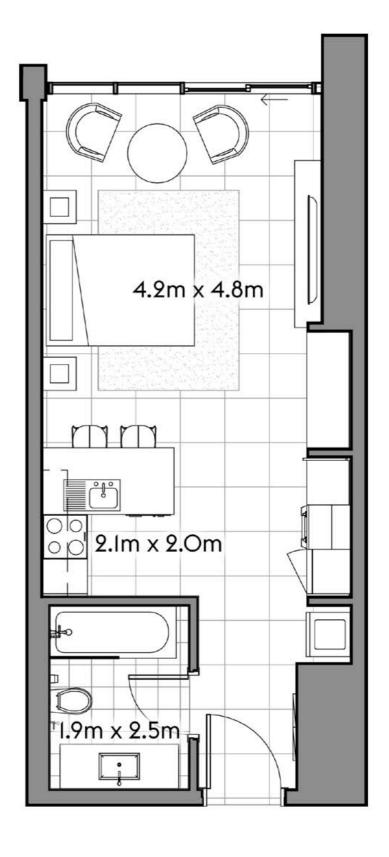




2302 studio 1 1



SQ.MT. SQ.FT. 41 RESIDENCE 438 TERRACE TOTAL 41 438

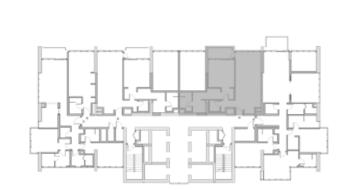




2304



TOTAL	92.9	1,000.2
TERRACE	7.0	75.3
RESIDENCE	85.9	924.8
	SQ.MT.	SQ.FT.







2305

3 5

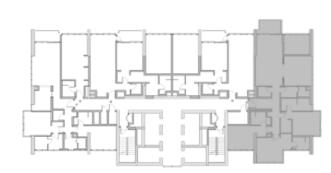


SQ.MT. SQ.FT.

RESIDENCE 172.2 1,853.4

TERRACE 7.5 80.2

TOTAL 179.6 1,933.6







2405

3 5

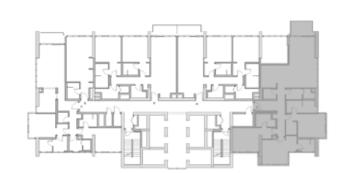


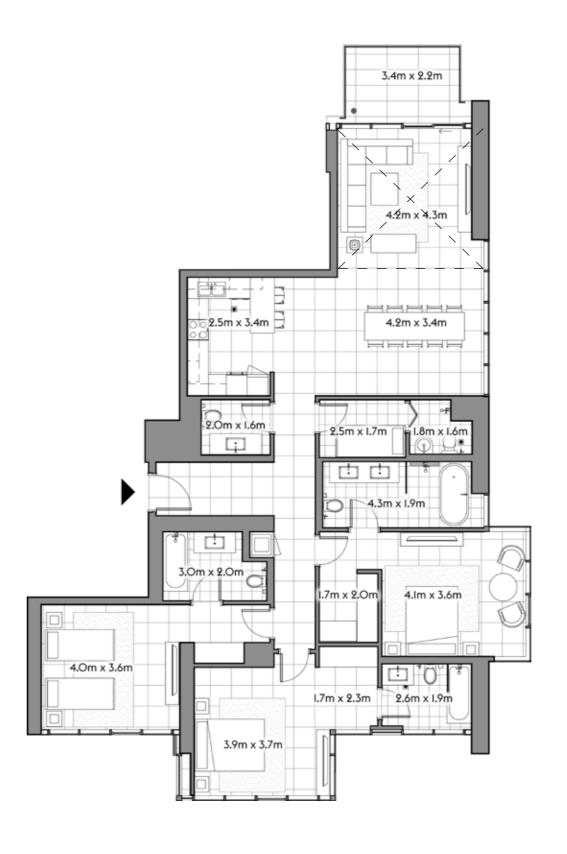
SQ.MT. SQ.FT.

RESIDENCE 167.6 1,804.2

TERRACE 7.8 84.4

TOTAL 175.5 1,888.6







2601

2 4

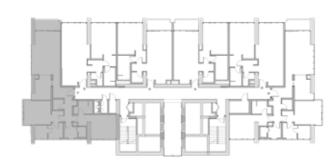


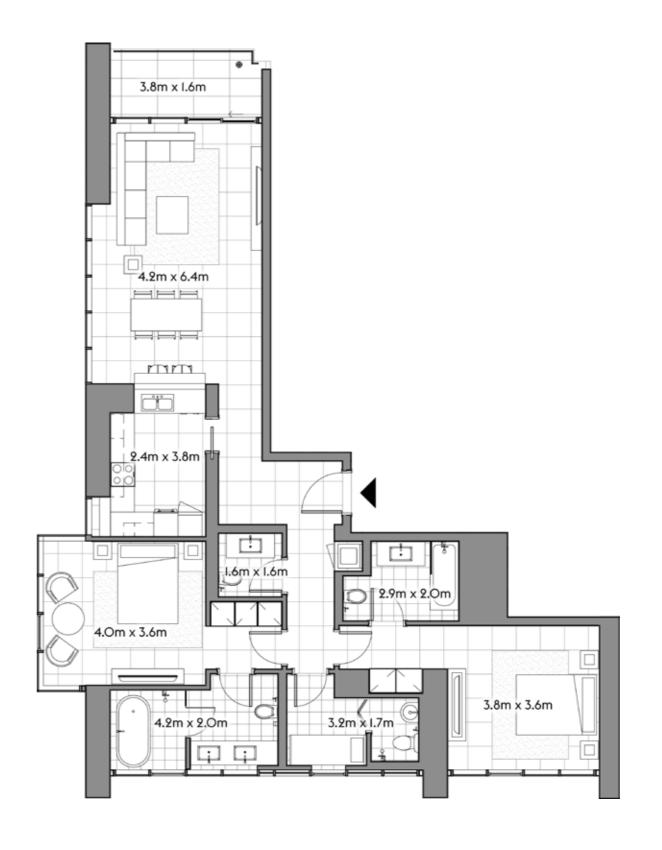
SQ.MT. SQ.FT.

RESIDENCE 122.7 1,320.6

TERRACE 7.1 76.2

TOTAL 129.8 1,396.8







2603

2 4

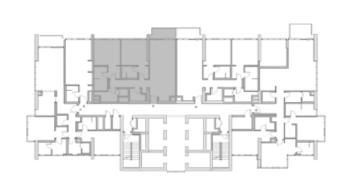


SQ.MT. SQ.FT.

RESIDENCE 119.5 1,286.2

TERRACE 6.3 67.9

TOTAL 125.8 1,354.1







2903

 $1 \quad 2 \quad 1$ 

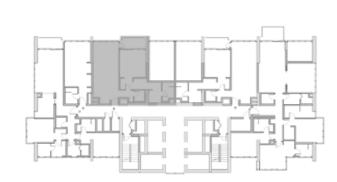


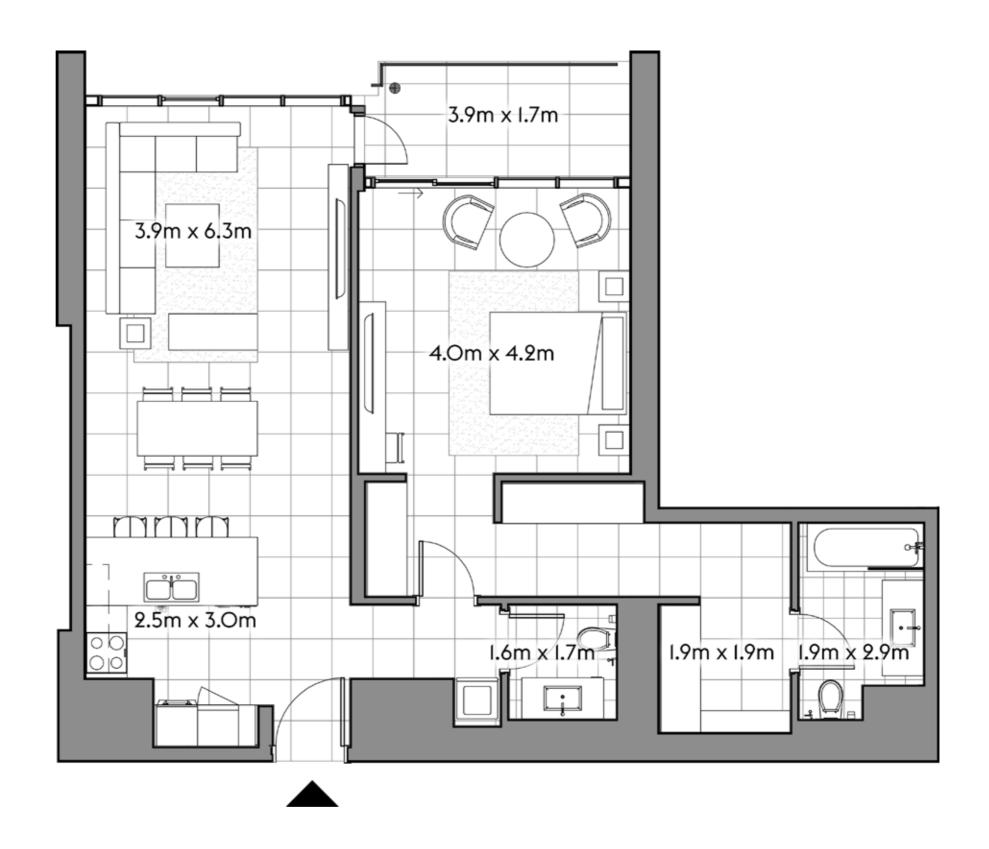
SQ.MT. SQ.FT.

RESIDENCE 85.9 924.2

TERRACE 7.0 74.9

TOTAL 92.8 999.1





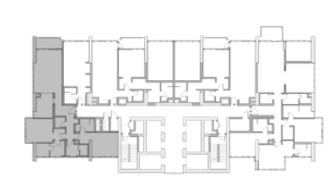



3101

 $2 \qquad 4 \qquad ]$ 



	SQ.MT.	SQ.FT.
RESIDENCE	122.7	1,320.2
TERRACE	7.0	75.8
TOTAL	129.7	1,396.0





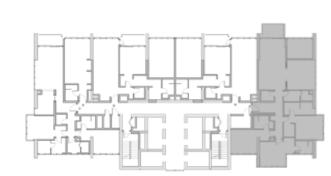


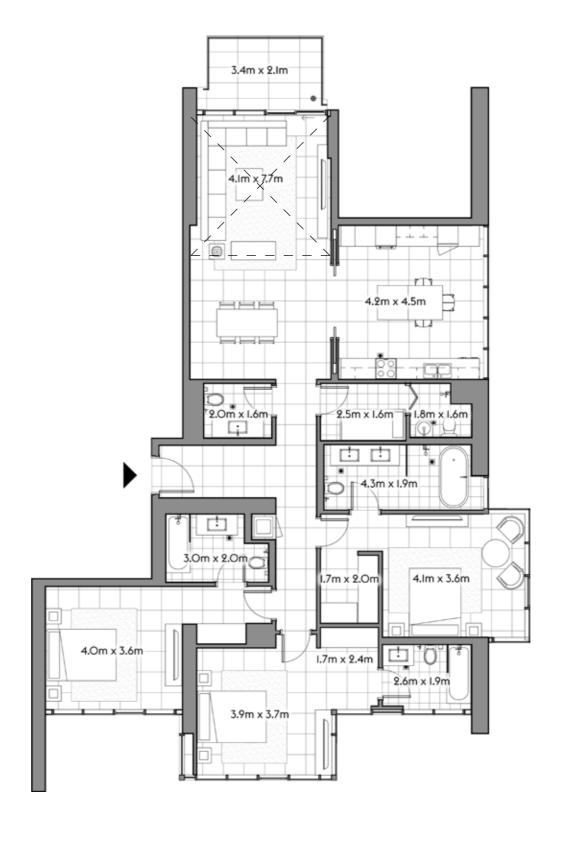
3105

 $\frac{1}{2}$ 



TOTAL	179.6	1,933.3
TERRACE	7.4	79.9
RESIDENCE	172.2	1,853.4
	SQ.MT.	SQ.FT.



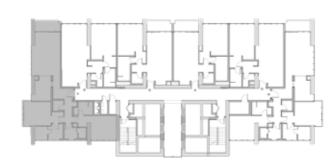





3201



	SQ.MT.	SQ.FT.
RESIDENCE	122.7	1,320.6
TERRACE	7.0	75.8
	100 =	1.000.4
TOTAL	129.7	1,396.4







3203

2 4 2

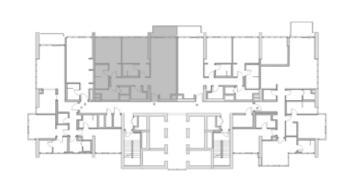


SQ.MT. SQ.FT.

RESIDENCE 119.5 1,286.6

TERRACE 6.3 67.7

TOTAL 125.8 1,354.3



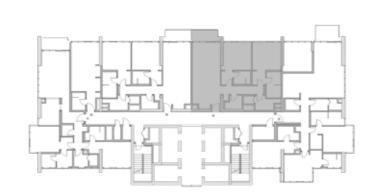




3204



	SQ.MT.	SQ.FT.
RESIDENCE	119.6	1,287.0
TERRACE	6.3	67.7
TOTAL	125.9	1,354.7



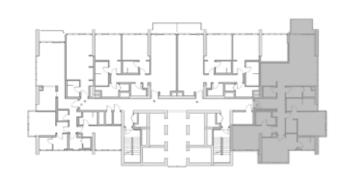


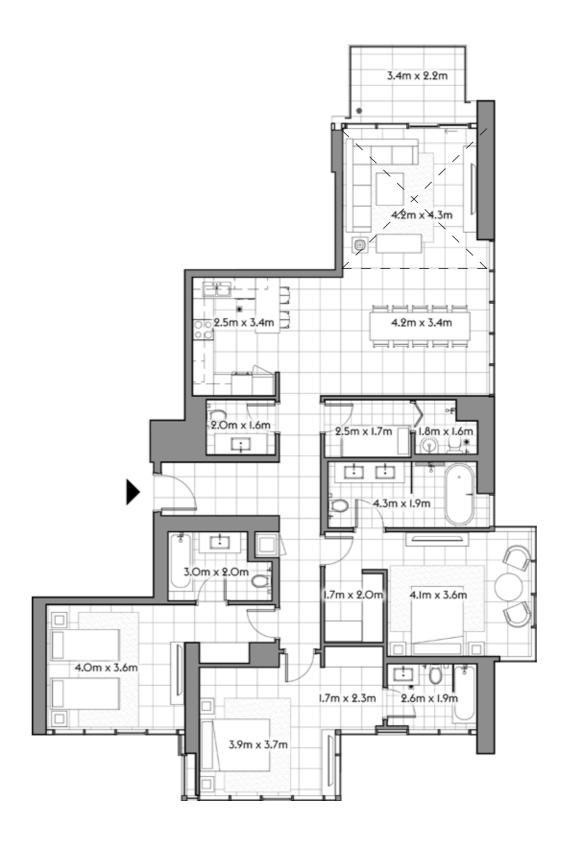


3205



	SQ.MT.	SQ.FT.
RESIDENCE	167.6	1,804.1
TERRACE	7.8	83.9
TOTAL	175.4	1,888.0



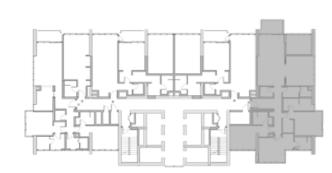


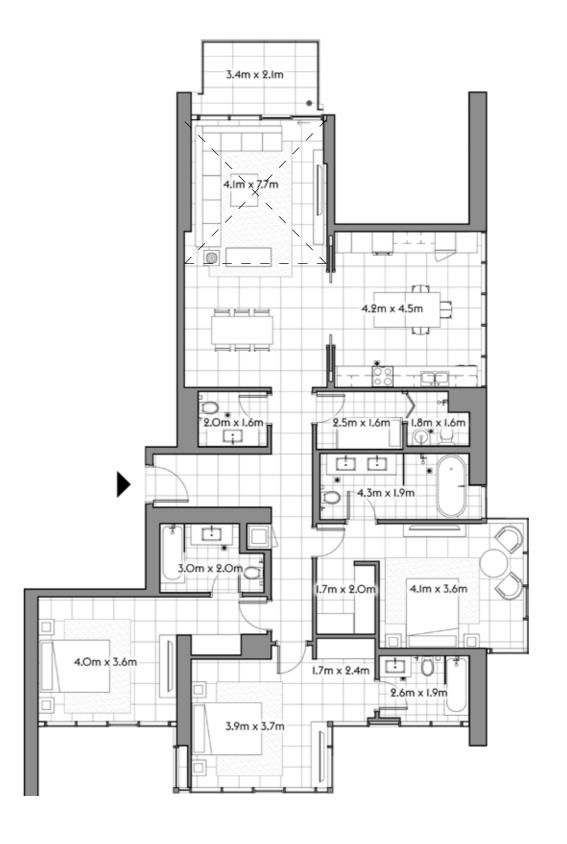


3305



	SQ.MT.	SQ.FT.
RESIDENCE	172.0	172.0
TERRACE	7.4	7.4
TOTAL	179.5	179.5



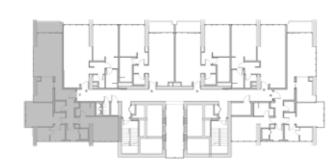


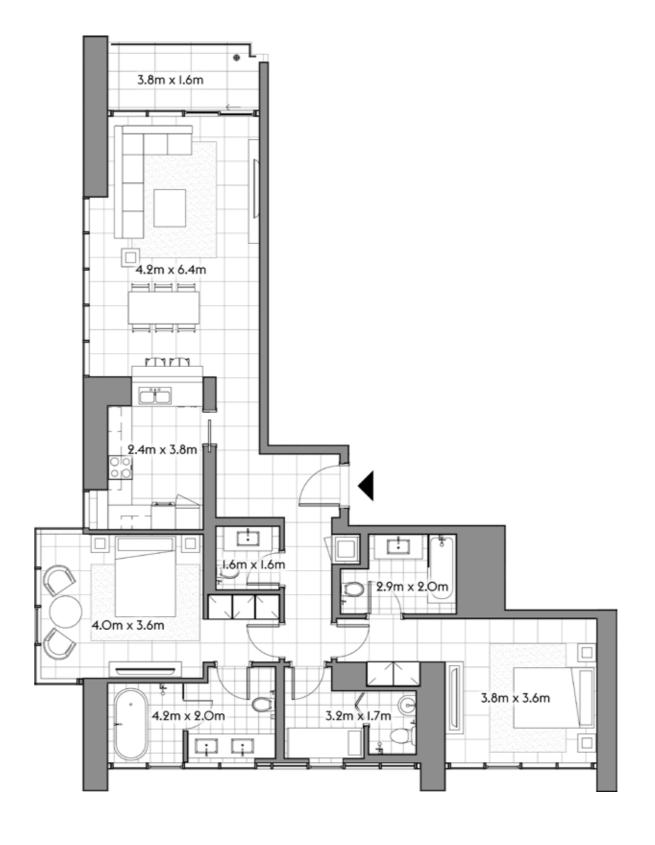


3401



	SQ.MT.	SQ.FT.
RESIDENCE	122.9	1,322.9
TERRACE	7.1	76.2
TOTAL	130.0	1,399.1







3403

2 4

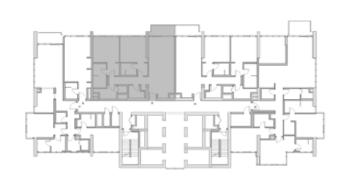


SQ.MT. SQ.FT.

RESIDENCE 119.5 1,286.1

TERRACE 6.3 67.7

TOTAL 125.8 1,353.8







3404

2 4

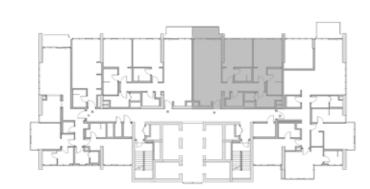


SQ.MT. SQ.FT.

RESIDENCE 119.6 1,286.9

TERRACE 6.3 67.7

TOTAL 125.9 1,354.6







3501

2 4

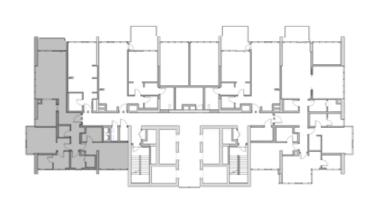



SQ.MT. SQ.FT.

RESIDENCE 123.0 1,323.7

TERRACE 7.1 76.2

TOTAL 130.1 1,400.0



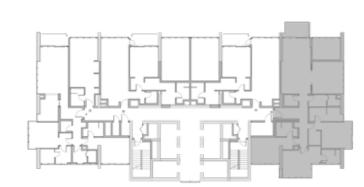


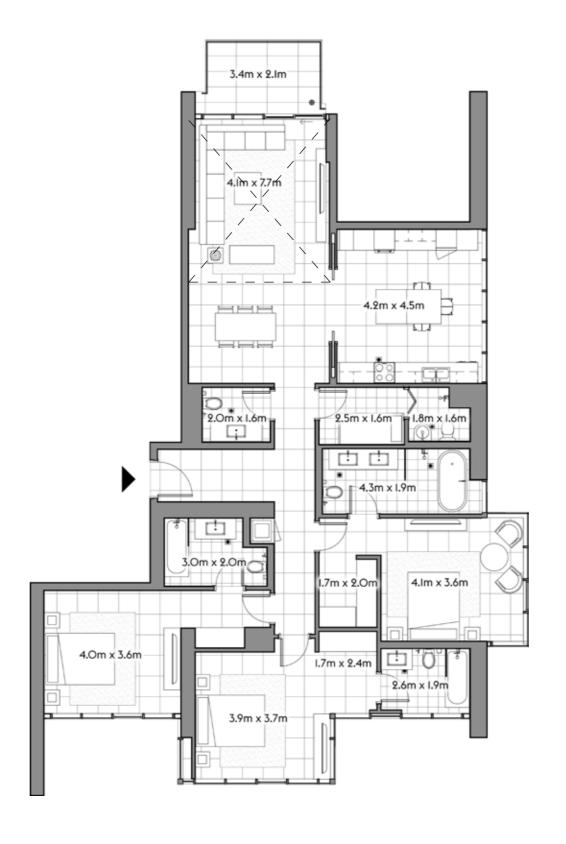


3505



TOTAL	179.5	1,931.8
TERRACE	7.4	79.9
RESIDENCE	172.1	1,851.9
	SQ.MT.	SQ.FT.







3601

2 4

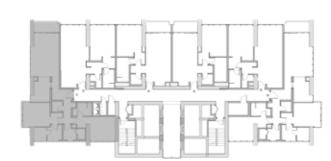


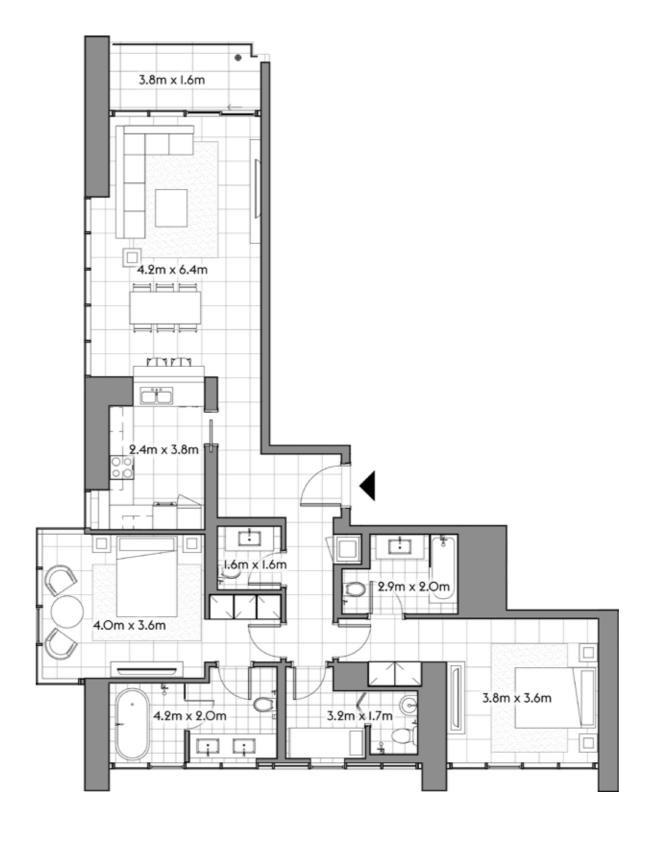
SQ.MT. SQ.FT.

RESIDENCE 122.9 1,322.9

TERRACE 7.1 76.2

TOTAL 130.0 1,399.1



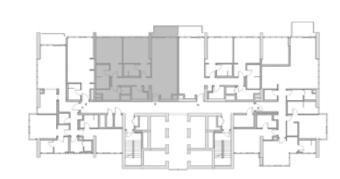




3603



	SQ.MT.	SQ.FT.
RESIDENCE	119.4	1,284.7
TERRACE	6.3	67.7
TOTAL	125.6	1,352.4







3604

2 4

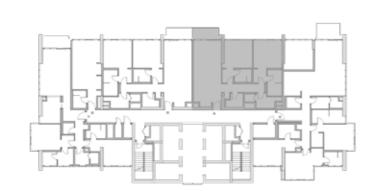


SQ.MT. SQ.FT.

RESIDENCE 119.4 1,285.4

TERRACE 6.3 67.7

TOTAL 125.7 1,353.1







3605

3 5

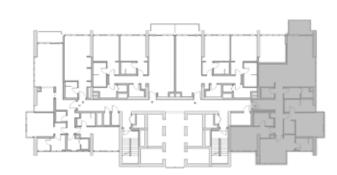


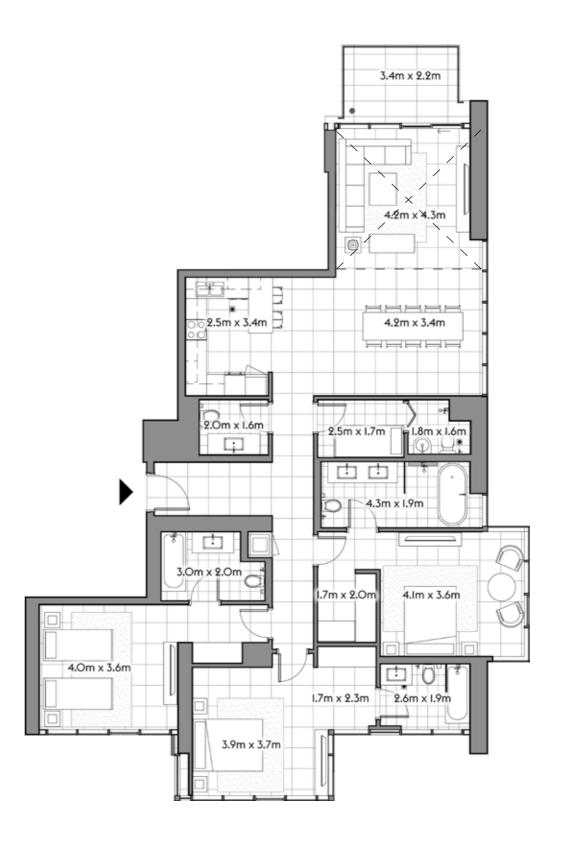
SQ.MT. SQ.FT.

RESIDENCE 167.7 1,805.1

TERRACE 7.8 84.1

TOTAL 175.5 1,889.2







3701

2 4

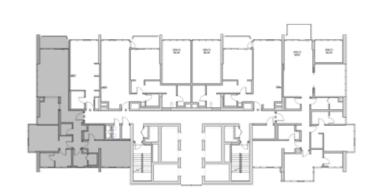



SQ.MT. SQ.FT.

RESIDENCE 122.9 1,323.1

TERRACE 7.1 76.2

TOTAL 130.0 1,399.3







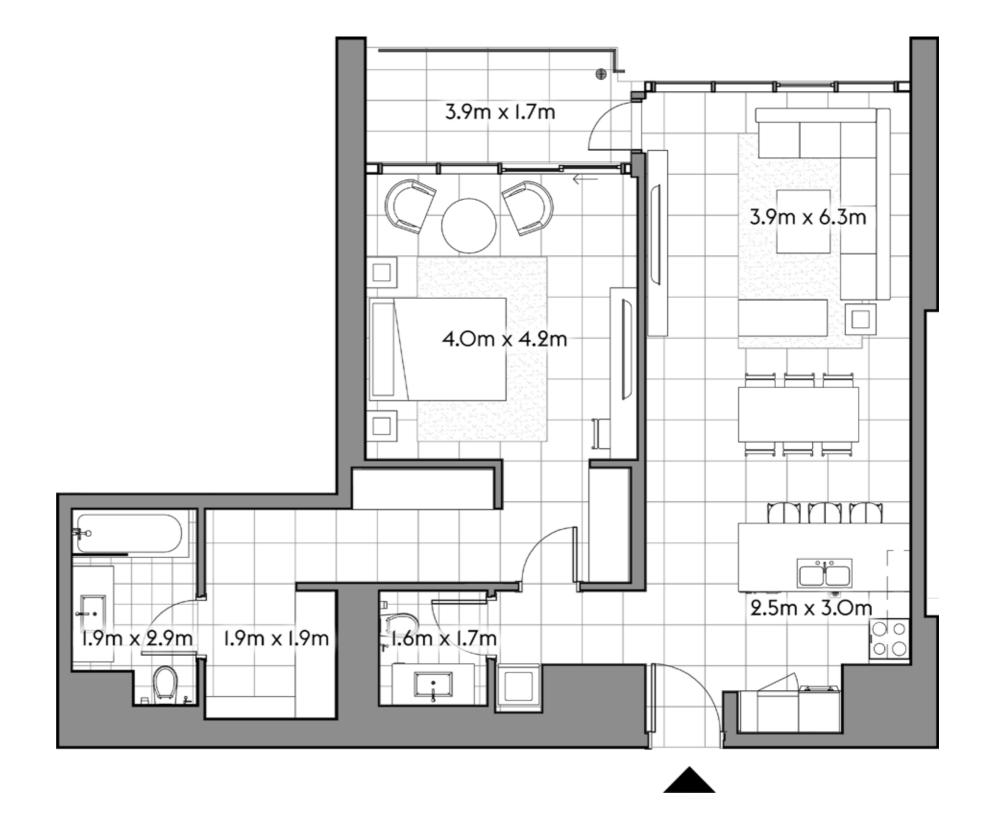
3704

 $1 \quad 2 \quad 1$ 



TOTAL	93.3	1,003.7
TERRACE	7.0	74.8
RESIDENCE	86.3	928.9
	SQ.MT.	SQ.FT.



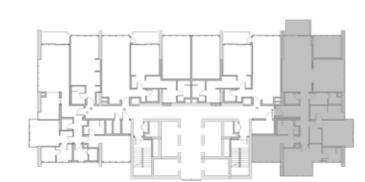


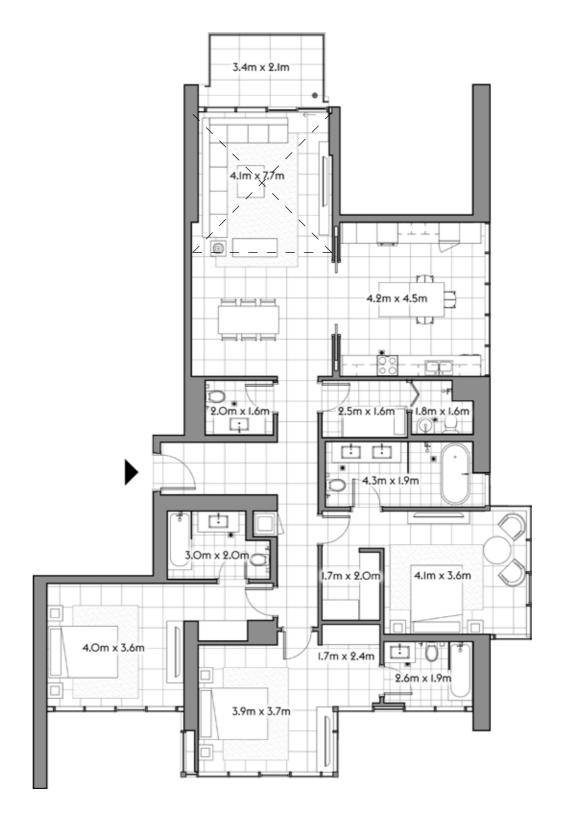


3705



	SQ.MT.	SQ.FT.
RESIDENCE	172.0	1,851.6
TERRACE	7.4	79.9
TOTAL	179.4	1,931.5





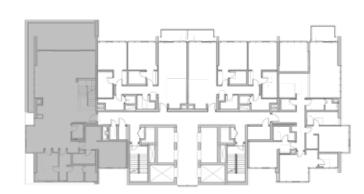


3801

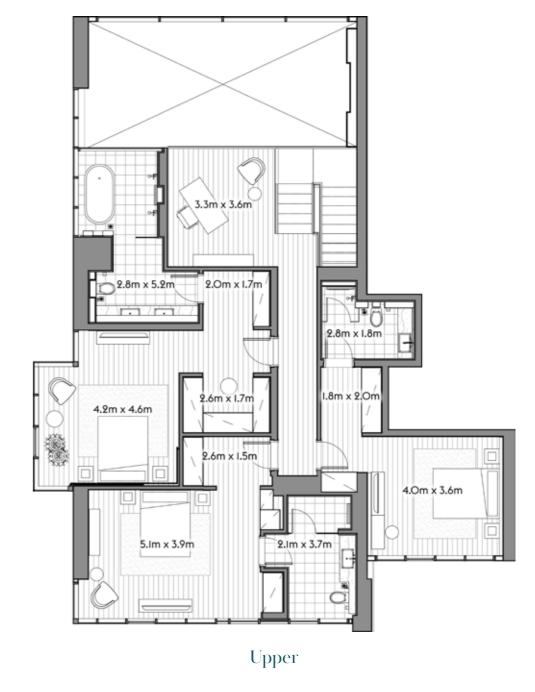
PH



SQ.MT. SQ.FT. 329.9 3,550.6 RESIDENCE 473.2 TERRACE 44.0 TOTAL 373.8 4,023.8











3802

2 4 2



SQ.MT. SQ.FT.

RESIDENCE 119.6 1,287.1

TERRACE 6.3 67.7

TOTAL 125.9 1,354.9







3803

2 4

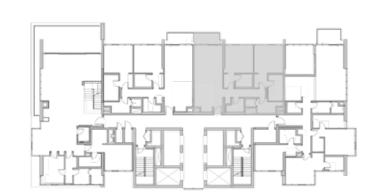


SQ.MT. SQ.FT.

RESIDENCE 119.5 1,285.9

TERRACE 6.3 67.7

TOTAL 125.8 1,353.6







3804

3 5

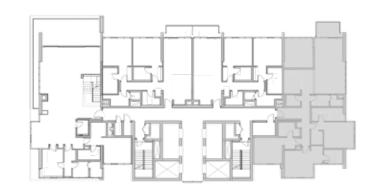


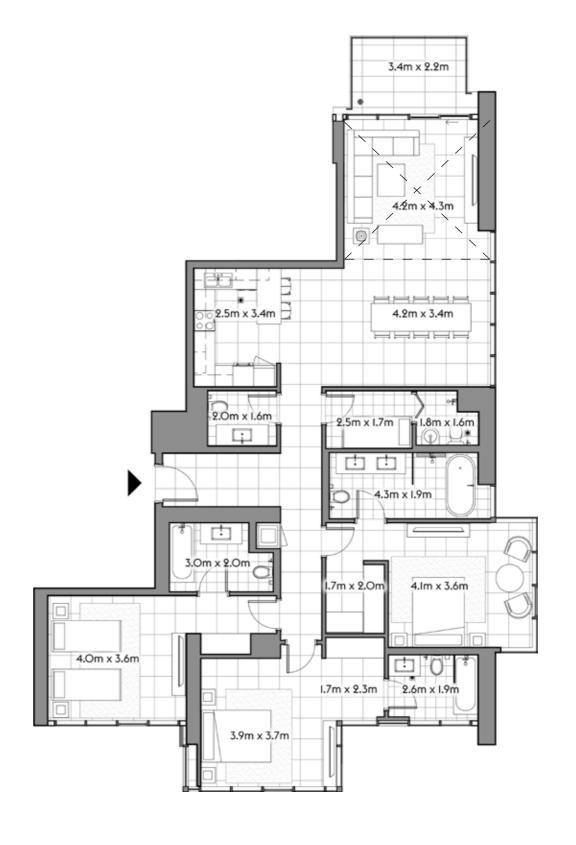
SQ.MT. SQ.FT.

RESIDENCE 167.6 1,804.4

TERRACE 7.5 80.5

TOTAL 175.1 1,884.9





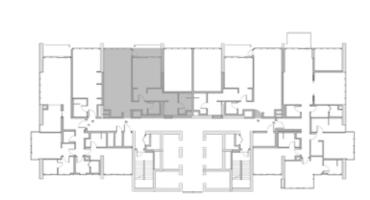


3902

1 2 1



TOTAL	93.4	1,005.5
TERRACE	7.0	74.8
RESIDENCE	86.5	930.6
	SQ.MT.	SQ.FT.







3903



TOTAL	93.2	1,003.3
TERRACE	7.0	74.8
RESIDENCE	86.3	928.5
	SQ.MT.	SQ.FT.







3904

3 5

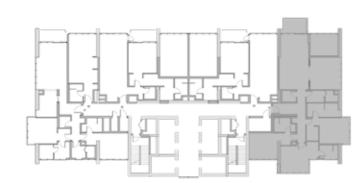


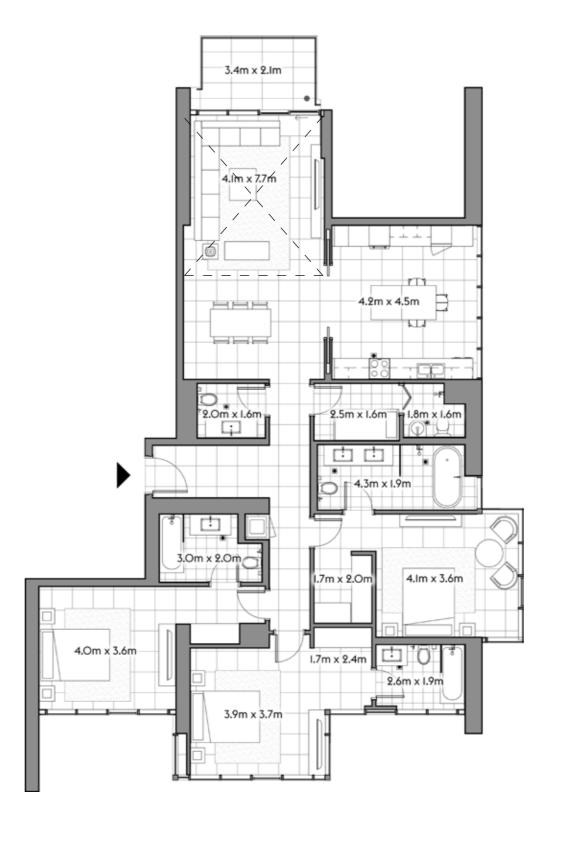
SQ.MT. SQ.FT.

RESIDENCE 172.0 1,851.3

TERRACE 7.4 79.8

TOTAL 179.4 1,931.0



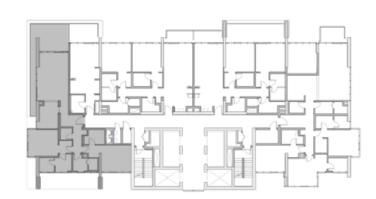


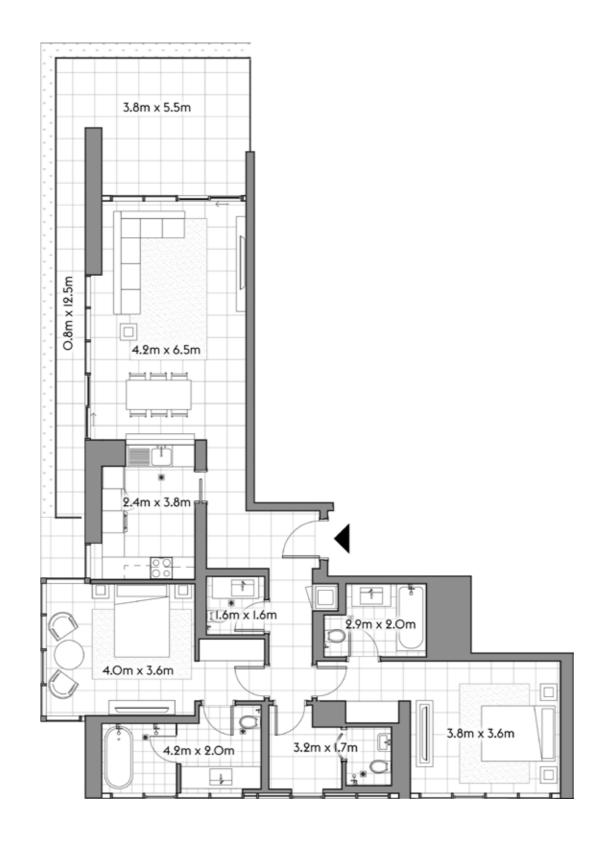


4001



TOTAL	150.8	1,623.3
TERRACE	28.0	301.7
RESIDENCE	122.8	1,321.6
	SQ.MT.	SQ.FT.



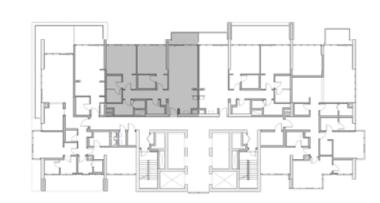




4003



TOTAL	125.7	1,352.6
TERRACE	6.3	68.0
RESIDENCE	119.3	1,284.6
	SQ.MT.	SQ.FT.







4004

2 4 2

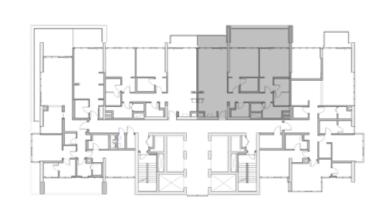


SQ.MT. SQ.FT.

RESIDENCE 119.3 1,284.6

TERRACE 28.4 305.9

TOTAL 147.8 1,590.5







4005

3 5

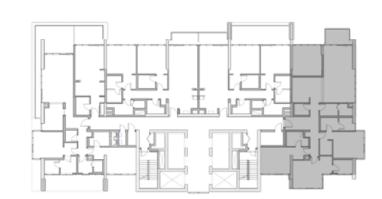


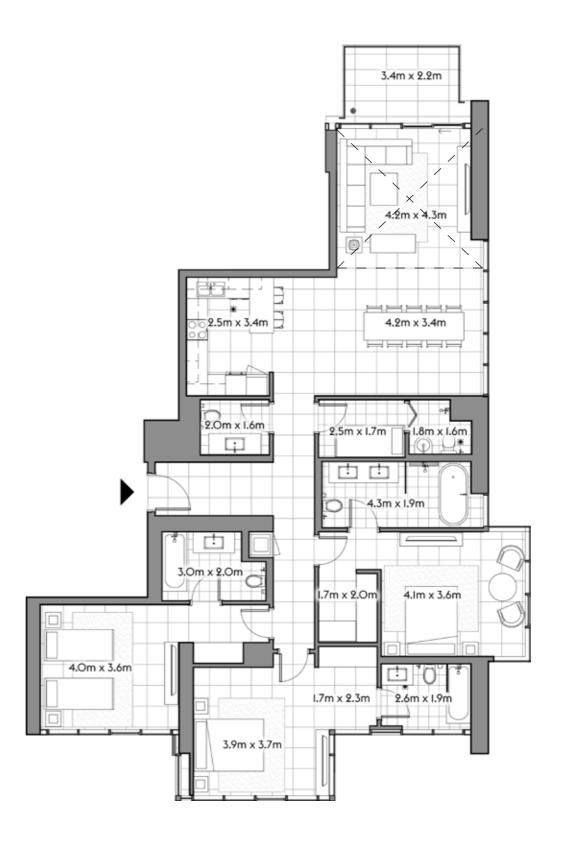
SQ.MT. SQ.FT.

RESIDENCE 167.7 1,805.1

TERRACE 7.5 80.9

TOTAL 175.2 1,886.1







4101

2 4

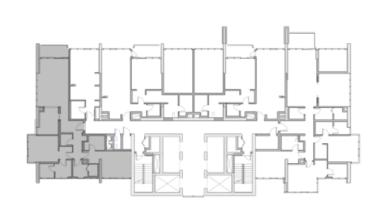



SQ.MT. SQ.FT.

RESIDENCE 122.9 1,323.1

TERRACE 7.1 76.5

TOTAL 130.0 1,399.6







4103

1 2

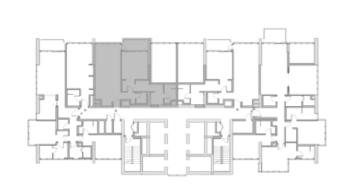


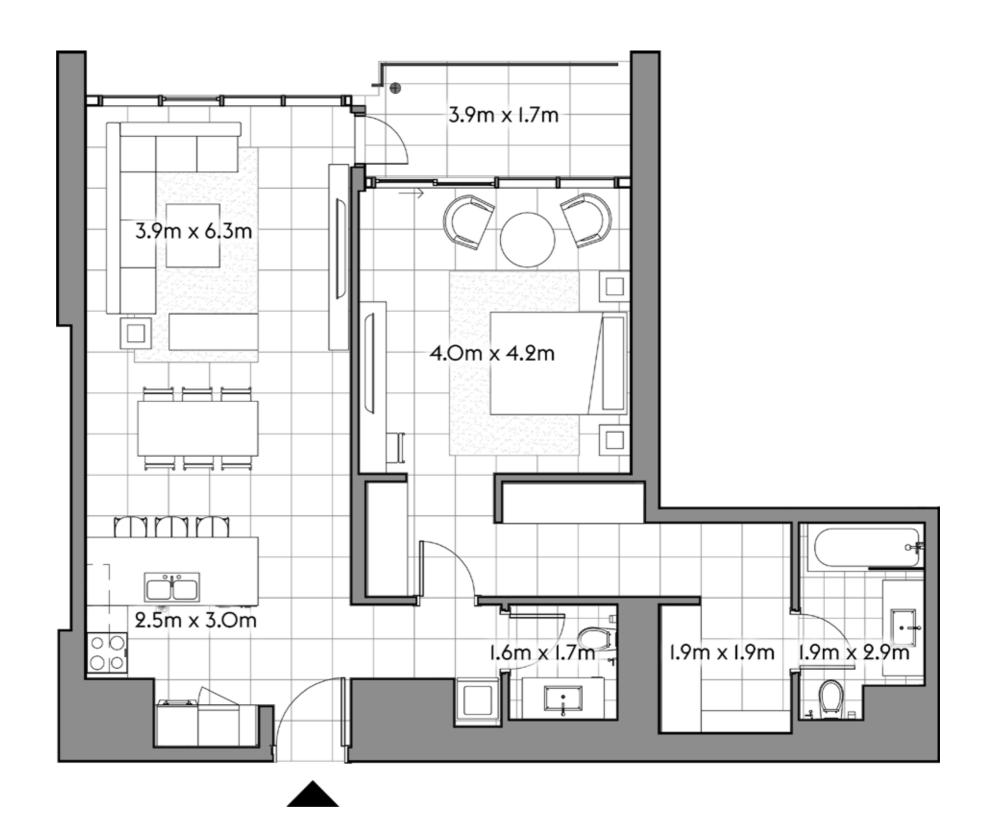
SQ.MT. SQ.FT.

RESIDENCE 86.2 927.6

TERRACE 7.0 74.8

TOTAL 93.1 1,002.4





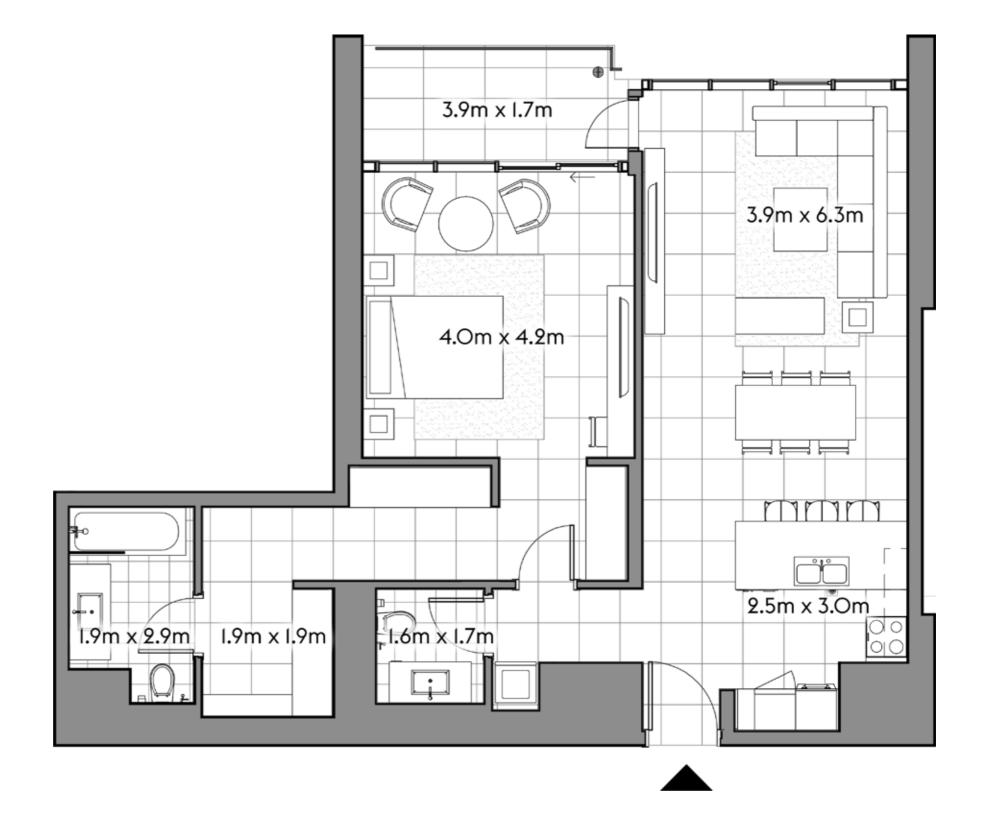


4104



TOTAL	93.3	1,003.7
TERRACE	7.0	74.8
RESIDENCE	86.3	928.9
	SQ.MT.	SQ.FT.



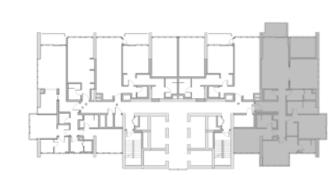


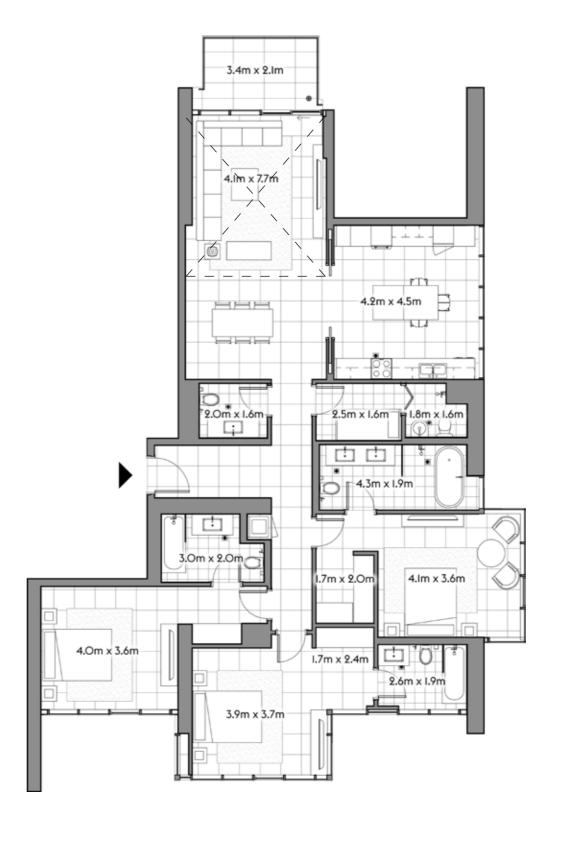


4105



TOTAL	180.3	1,940.3
TERRACE	8.3	88.8
RESIDENCE	172.0	1,851.5
	SQ.MT.	SQ.FT.





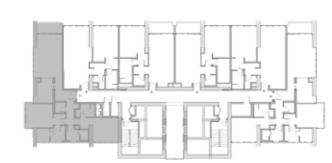



4201

2 4



TOTAL	130.0	1,398.9
TERRACE	7.1	76.0
RESIDENCE	122.9	1,322.9
	SQ.MT.	SQ.FT.







4203

2 4 2

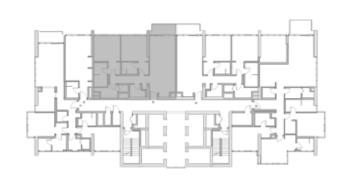


SQ.MT. SQ.FT.

RESIDENCE 119.4 1,284.7

TERRACE 6.3 67.6

TOTAL 125.6 1,352.3







4204

2 4 2

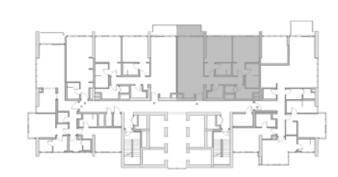


SQ.MT. SQ.FT.

RESIDENCE 119.4 1,285.3

TERRACE 6.8 73.6

TOTAL 126.3 1,358.9







4205

3 5

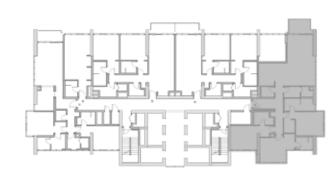


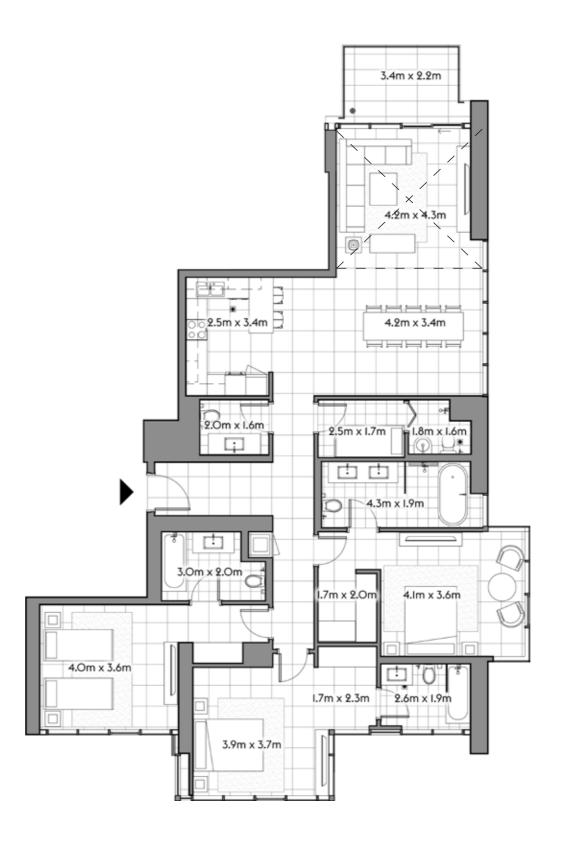
SQ.MT. SQ.FT.

RESIDENCE 167.7 1,805.1

TERRACE 7.8 84.0

TOTAL 175.5 1,889.1







4301

2 4

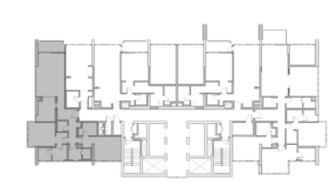



SQ.MT. SQ.FT.

RESIDENCE 122.9 1,323.1

TERRACE 7.1 76.5

TOTAL 130.0 1,399.6





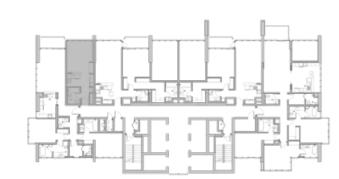


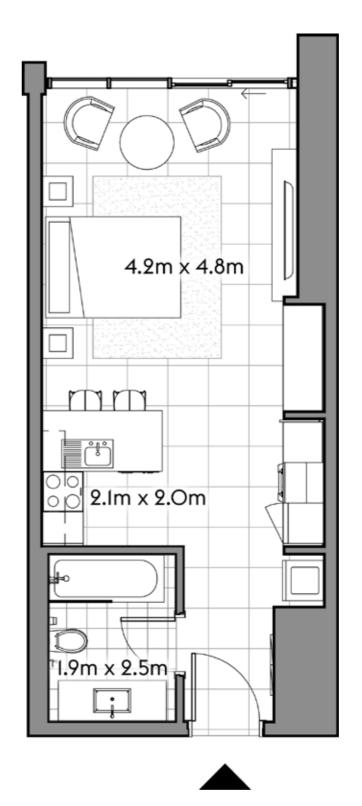
4302

studio 1 1



	SQ.MT.	SQ.FT.
RESIDENCE TERRACE	40.5	436.2
TOTAL	40.5	436.2







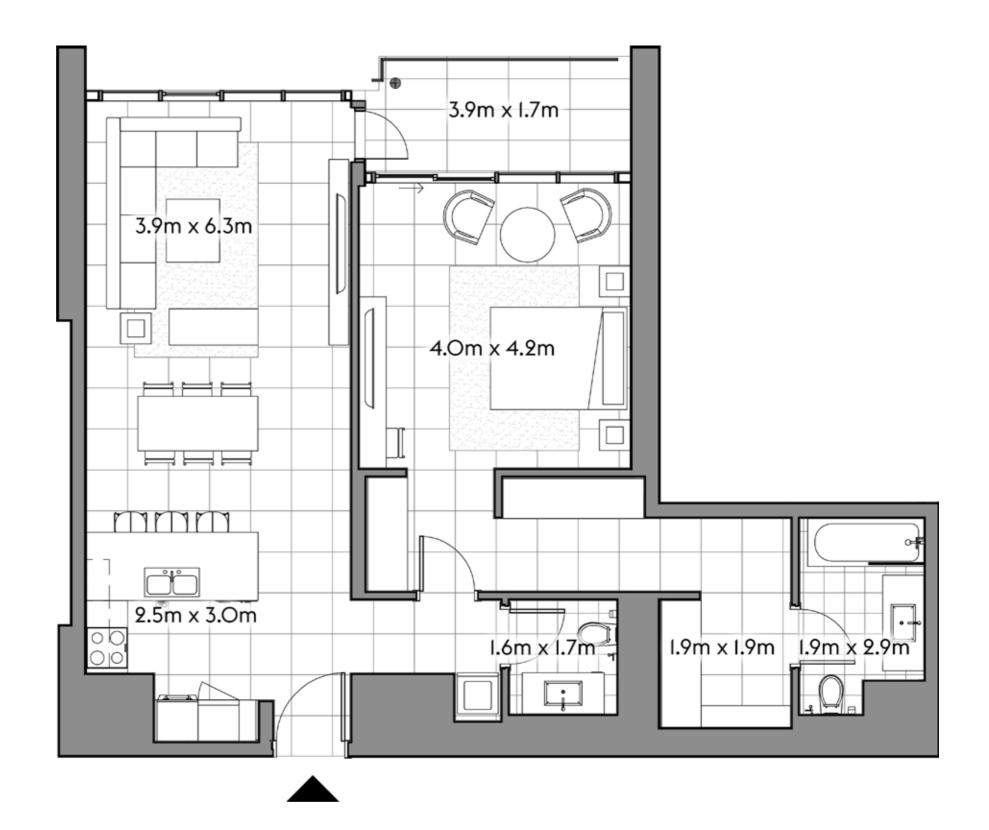
4303

1 2



TOTAL	93.1	1,002.4
TERRACE	7.0	74.8
RESIDENCE	86.2	927.6
	SQ.MT.	SQ.FT.







4304

1 2



TOTAL	93.3	1,003.7
TERRACE	7.0	74.8
RESIDENCE	86.3	928.9
	SQ.MT.	SQ.FT.







4305

3 5

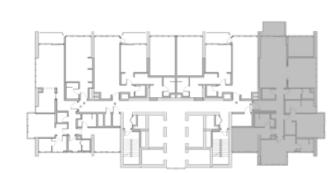


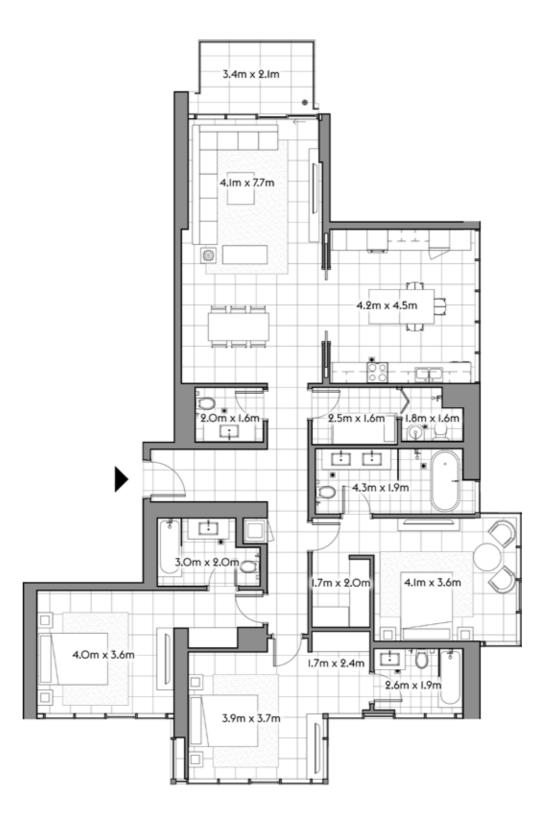
 SQ.MT.
 SQ.FT.

 RESIDENCE
 170.0
 1,829.6

 TERRACE
 8.3
 88.8

 TOTAL
 178.2
 1,918.5







4401

PH 4

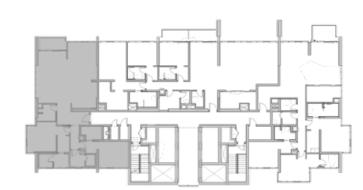


SQ.MT. SQ.FT.

RESIDENCE 165.4 1,780.8

TERRACE 7.1 75.9

TOTAL 172.5 1,856.7







4402

PH 5



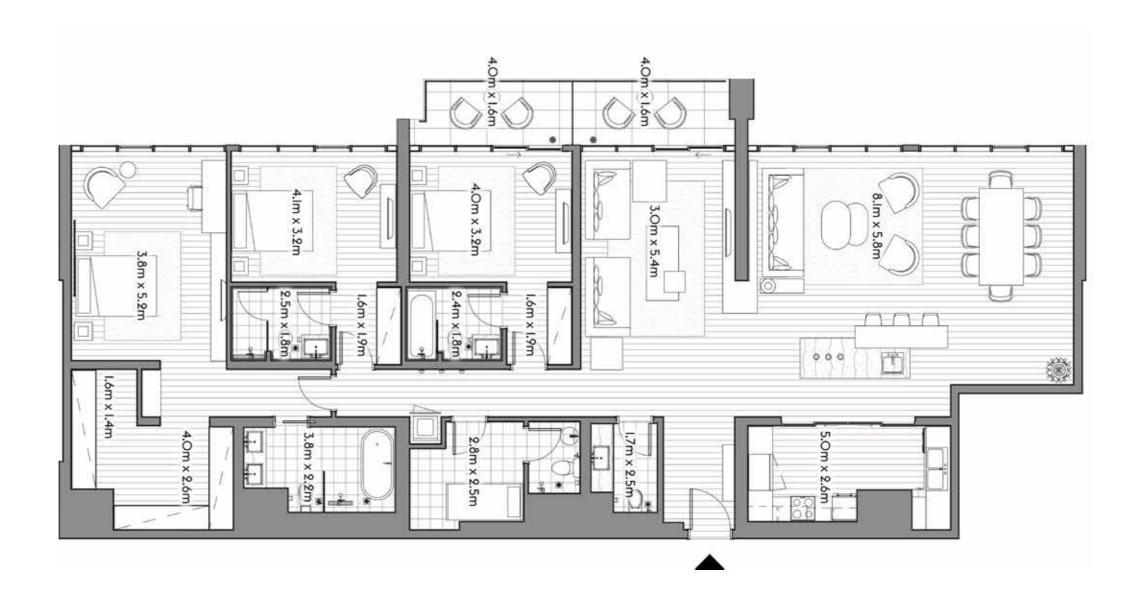
SQ.MT. SQ.FT.

RESIDENCE 224.7 2,419.1

TERRACE 13.2 142.2

TOTAL 238.0 2,561.3







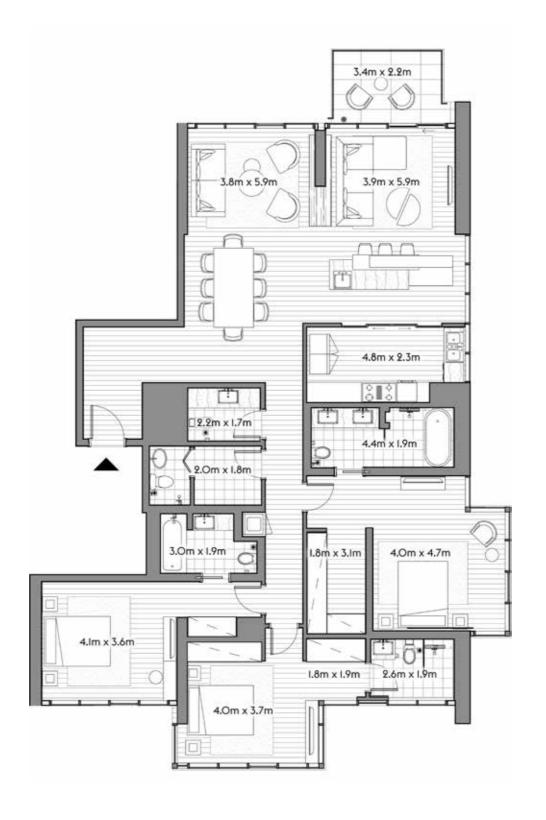
4403

PH 5



TOTAL	200.4	2,156.5
TERRACE	7.8	84.1
RESIDENCE	192.5	2,072.5
	SQ.MT.	SQ.FT.







## OMNIYAT